

Review of the effects of underwater sound, vibration and electromagnetic fields on crustaceans

May 2020

Authors: Dr Kevin Scott, Althea JR Piper, Erica CN Chapman, and Corentine MV Rochas



For further information please contact: Dr Annika Clements Seafish, 18 Logie Mill, Logie Green Road, Edinburgh, EH7 4HS

www.seafish.org

This report should be cited as:

Scott, K., Piper, A.J.R. Chapman, E.C.N. & Rochas, C.M.V., 2020. Review of the effects of underwater sound, vibration and electromagnetic fields on crustaceans. Seafish Report.

This report was prepared under contract by





Summary

This report was written to support the UK seafood industry when engaging with offshore development proposals that may result in anthropogenic sound, seabed substrate-borne vibration, and Electromagnetic Fields (EMFs).

Table 1 provides an overview of the existing literature concerning the effects of these stressors on crustacean species across the world. Most of this work does not cover species of commercial significance in the UK. A key point to note is that most of these studies used sources mimicking the stressor type, rather than exposing individuals to the actual stressor (e.g. boat noise).

| Table 1. Executive summary of effects of underwater noise, vibration, and electromagnetic |
|---|
| fields (EMF) on crustaceans. |

| Stressor | Metric | Effect | References | |
|---|--|---|--|--|
| Anti-fouling device / seismic survey / tidal and wind turbine running noise | Egg, larval or embryonic development | Mixed - effects sometimes seen | Branscomb & Rittschof 1984 ¹ , Day et al. 2016 ² , DFO 2004 ³ , Pearson et al. 1994 ⁴ , Pine et al. 2012 ⁵ | |
| Artificial (anthropogenic) noise / ship noise | Hermit crab shell selection, decision making, and grouping behaviours | Mixed responses | Tidau & Briffa 2019 ⁶ , Tidau & Briffa 2019 ⁷ , Walsh et al. 2017 ⁸ | |
| Artificial (anthropogenic) noise / pile driving noise | Acoustic behaviour (making noise) | Increased | Filiciotto et al. 2018 ⁹ , Spiga 2016 ¹⁰ | |
| Artificial (anthropogenic) noise / pile driving noise/ seismic survey / ship noise | Biochemistry or organ histology | Mixed - effects sometimes seen | Celi et al. 2015^{11} , Christian et al. 2003^{12} , Day et al. 2019^{13} , DFO 2004^3 , Filiciotto et al. 2014^{14} , Filiciotto et al. 2016^{15} , Filiciotto et al. 2018^9 , Fitzgibbon et al. 2017^{16} , Payne et al. 2007^{17} , Solan et al. 2016^{18} | |
| Artificial (anthropogenic) noise / pile driving noise / seismic survey / ship noise | Movement | Mixed responses | Filiciotto et al. 2014^{14} , Filiciotto et al. 2016^{15} , Filiciotto et al. 2018^9 , Solan et al. 2016^{18} , Zhou et al. 2016^{19} , Zhou et al. 2018^{20} | |
| Artificial (anthropogenic) noise / seismic survey / ship noise | Feeding/foraging behaviours | Mixed - effects sometimes seen | DFO 2004 ³ , Hubert et al. 2018 ²¹ , Payne et al. 2007 ¹⁷ , Wale et al. 2013 ²² | |
| Aquarium noise | Growth and reproduction rates | Changed | Lagardère 1982 ²³ | |
| Aquarium noise / ship noise | Metabolism | Changed | Regnault & Lagardère 1983 ²⁴ , Wale et al. 2013 ²⁵ | |



| Stressor | Metric | Effect | References | |
|--|--|---|---|--|
| Offshore construction / pile driving / ship noise | Gene expression | Changed | Celi et al. 2015 ¹¹ , Filiciotto et al. 2014 ¹⁴ , Filiciotto et al. 2016 ¹⁵ , Zhou et al. 2018 ²⁰ | |
| Offshore construction / ship noise | Burying and bioirrigation behaviours | Changed | Solan et al. 2016 ¹⁸ | |
| Seismic survey | Catch rates/trawl yields | None | Andriguetto-Filho et al. 2005 ²⁶ , Christian et al. 2003 ¹² , Morris et al. 2018 ²⁷ , Parry & Gason 2006 ²⁸ | |
| Seismic survey | Mortality | None | Christian et al. 2003 ¹² , DFO 2004 ³ , Morris et al. 2018 ²⁷ , Payne et al. 2007 ¹⁷ | |
| Seismic survey | Fecundity | None | Day et al. 2016 ² | |
| Seismic survey / ship noise | Damage to mechanosensory organs, effect on righting reflex | Mixed - effects sometimes seen | Day et al. 2019 ¹³ , DFO 2004 ³ , Wale et al. 2013 ²² | |
| Seismic survey / ship noise / substrate- borne vibration | Anti-predator response or vigilance | Mixed responses | Chan et al. 2010 ²⁹ , Day et al. 2019 ¹³ , Nousek-McGregor & Mei 2016 ³⁰ , Roberts & Breithaupt 2016 ³¹ , Wale et al. 2013 ²² | |
| Ship noise | Avoidance behaviour | None | Brierley et al. 2003 ³² | |
| Ship noise | Time outside shelter | Increased | Filiciotto et al. 2016 ¹⁵ | |
| Substrate-borne vibration | Attraction to chemical cue | Reduced | Roberts & Laidre 2019 ³³ | |
| Substrate-borne vibration | Behaviours indicating whether organism has detected a stimulus | Changed | Roberts et al. 2016 ³⁴ , Roberts & Breithaupt 2016 ³¹ | |
| EMF | Movement | Changed | Ernst & Lohmann 2016 ³⁵ , Lohmann et al. 1995 ³⁶ , Rosaria & Martin, 2010 ³⁷ , Scott et al. 2018 ³⁸ , Tański et al. 2005 ³⁹ , Ugolini 2001 ⁴⁰ , Ugolini, 2006 ⁴¹ , Ugolini & Pezzani 1995 ⁴² , Woodruff et al. 2012 ⁴³ , Ye et al. 2004 ⁴⁴ , Yeh et al. 2008 ⁴⁵ | |
| EMF | Aggression | Increased | Rosaria & Martin 2010 ³⁷ | |
| EMF | Physiological | Changed | Lee & Weis 1980 ⁴⁶ , Rosaria & Martin 2010 ³⁷ , Scott et al. 2018 ³⁸ , Shckorbatov et al. 2010 ⁴⁷ , Uzdensky & Kuyko 1997 ⁴⁸ , Ye et al. 2004 ⁴⁴ , Yeh et al. 2008 ⁴⁵ | |
| EMF | Egg hatching success | Increased | Shckorbatov 2010 ⁴⁷ | |



Key points:

- This literature review highlights the lack of knowledge on the effects of noise, vibration, and EMFs on crustaceans. Limited research with mixed results precludes the ability to draw overall conclusions, but highlights the potential for these stressors to have an influence on crustaceans in general and the necessity of future research to identify vulnerable species and life stages.
- Noise studies on UK commercially important crustaceans are very limited. Robust knowledge of known sensitivities to noise and vibration have not been documented, nor have behavioural and physiological changes at different parts of the life cycle. However, the ecosystem engineering behaviours and bioirrigation of the Norway lobster (*Nephrops norvegicus*) are influenced by shipping and construction noise. In addition, a PhD thesis noted alteration of different aspects of the Norway lobster's larval life cycle in response to shipping noise, which can lead to a reduction in predator avoidance stamina. Shipping noise was also suggested to elicit avoidance behaviour in the European lobster (*Homarus gammarus*) in another PhD thesis.
- Particle motion (the movement of particles around a sound wave to allow for its transmission) is the aspect of noise most likely detected by crustaceans. A modelling study suggested that particle motion can be detected on the seafloor up to 400 m from a pile driving site.
- Crustaceans have the ability to detect and utilise EMF with a relatively high degree of sensitivity. As a result, environmental fluctuations caused by Marine Renewable Energy Devices (MREDs) may have a multitude of effects on crustacean behaviour and physiology.
- Exposure to EMF has been shown to alter adult edible crab (*Cancer pagurus*) and European lobster physiology and larval development resulting in significantly smaller size individuals. Circadian rhythms were disrupted in both species, possibly due to increased anaerobic respiration and potentially the onset of hyperglycaemia - both known responses to stress - although longer term studies are required to confirm this. Edible crabs were affected behaviourally whereby attraction to EMF source potentially overrides natural foraging behaviours, whilst there have been mixed European lobster behaviour results. European lobsters have also shown an immune response to EMF exposure, as observed through a significant change in haemocyte levels.
- It is possible that crustaceans will be exposed to both noise and EMF simultaneously, or within short time periods, particularly surrounding windfarm and other MRED construction and operation. There are currently no research papers looking at the combined effects of noise, vibration, and EMF on crustaceans.



- Research limitations and mixed evidence of effects prevents any suggestions for whether crustacean specific mitigation is even required.
- Subsea power cable burial has been shown to reduce EMF strength at the surface of the seabed. The reduction in field strength is dependent on burial depth, original field strength emissions and cable shielding. This reduction in field strength may help alleviate the impacts of EMF exposure on crustaceans; however, further research is required.
- Some marine mammal noise mitigation methods may inadvertently benefit crustaceans, for example those that may reduce particle motion (e.g. hydraulic pile driving instead of impulsive pile driving); however, these have yet to be studied with respect to crustaceans.
- Future research needs to follow a standardised experimental design that evaluates particle motion and EMFs on UK commercially important species in the long term. There is a need to identify the most vulnerable species groups, distinguish spatial and temporal factors, and use a mechanistic, integrative approach. Influence on crustacean behaviour, physiology and, ultimately, commercial catchability needs to be comprehensively assessed so that appropriate mitigation methods can be recommended.



Contents

| Summar | у | | 2 |
|--------------|-------|---|------|
| Glossary | | | 9 |
| Acronym | s & u | nits | .12 |
| 1. Intro | oduc | tion | .14 |
| 1.1. | Offs | shore renewable energy devices | .14 |
| 1.2. | Unc | lerwater sound & vibration | .16 |
| 1.3. | Eleo | ctromagnetic fields | .17 |
| 1.4. | Mul | ti-stressors | .20 |
| 2. UK | com | mercial crustaceans | .21 |
| 2.1. | Noi | se | .21 |
| 2.2. | EM | F | .22 |
| 3. Lite | ratur | e review | .24 |
| 3.1. | Unc | lerwater sound & vibration | .24 |
| 3.1. | 1. | Effects of noise & vibration on crustacean behaviour | 25 |
| 3.1. | 2. | Effects of noise on crustacean physiology | 28 |
| 3.1. stag | - | Effects of noise & vibration on crustacean mortality, reproduction & early 29 | life |
| 3.1. | 4. | Effects of noise on fishery catch rates and yields | 30 |
| 3.1. | - | Summary of existing knowledge in underwater noise and vibration | |
| 3.2. | Eleo | ctromagnetic fields | .32 |
| 3.2. | 1. | Effects of EMF on crustacean behaviour | 33 |
| 3.2. | 2. | Effects of EMF on crustacean physiology | 34 |
| 3.2. | | Effects of EMF on crustacean life history and development | |
| 3.3. | Mul | ti-stressors | |
| 3.3. | | Noise & other stressors | |
| 3.3. | | Survey | |
| 3.3. | - | Construction | |
| 3.3. | | Operation | |
| 3.3. | | Decommissioning | |
| | | lge gaps & future research | |
| 4.1. | | itations & knowledge gaps | |
| 4.2. | | ure research | |
| 5. Refer | ence | PS | .47 |
| Appendi | x 1 - | - Further background material | .65 |
| A1.1 N | loise | 9 | .65 |



| A1.2 EMF | 70 |
|--|----|
| A1.3 Multi-stressors | 71 |
| Appendix 2 – Literature review methods | 74 |
| A2.1 Noise searches | 74 |
| A2.2 EMF searches | 75 |
| A2.3 Multi-stressor searches | 76 |
| Appendix 3 – Anthropogenic noise & crustacean research | 77 |
| Appendix 4 – EMF & crustacean research | 89 |



Glossary

| Term | Definition | | |
|-----------------------------|--|--|--|
| Acoustic pressure | A local change in pressure from the usual background pressure, | | |
| | created by a sound wave. | | |
| Additive effects model | Used when combined effects of multiple stressors are summed | | |
| | together to give an additive, synergistic, or antagonistic | | |
| | interaction effect and assumes a linear stressor-effect | | |
| | relationship | | |
| Additive interaction effect | Total level of the effects is equal to the sum of the individual | | |
| | effects | | |
| Amphipod | Member of the invertebrate order Amphipoda (class | | |
| | Crustacea), shrimp-like in form | | |
| Amplitude (of a sound | The height of a sound wave. The higher the amplitude, the | | |
| wave) | louder the sound. | | |
| Antagonistic interaction | Total effect is less than the sum of individual effects, i.e. less | | |
| effect | than the additive effect | | |
| Autotomised limb stump | The stump left after a limb was autotomised (self-amputation) | | |
| Bioirrigation | The process in which animals living in the seafloor flush out | | |
| | their burrows with the water over the top of them. | | |
| Body scanning behaviour | A behaviour used to determine the geomagnetic reference | | |
| | direction by scanning the horizontal component of the | | |
| | magnetic field by left and right oscillations of the entire major | | |
| | body axis | | |
| Decapod | Decapoda ('ten-footed') is an order of crustacean that includes | | |
| | shrimp, lobster, hermit crabs, crayfish, crabs | | |
| Endocrine | A term referring to all structures which produce hormones and | | |
| | other substances directly into the blood (or "haemolymph" in | | |
| | crustaceans) as opposed to target tissues | | |
| Frequency | The number of times a sound wave fully repeats itself in one | | |
| | second | | |
| Haemolymph | Crustacean "blood" | | |
| Hepatopancreas | An organ in crustaceans akin to a combination of a pancreas | | |
| | and liver | | |
| Heterotrophs | An organism that cannot produce its own food | | |
| Isopods | Member of the invertebrate order Isopoda (class Crustacea) | | |
| | that includes woodlice and their relatives | | |



| Magnetic symmetry plane | The predicted symmetry around the north-south or east-west | | |
|---------------------------|--|--|--|
| | magnetic axis | | |
| Masking (in terms of | The process in which an additional, unusual sound in an | | |
| noise) | environment covers the usual background noise and interrupts | | |
| | potentially important biological noises | | |
| Mechanosensory organs | Structures of a creature which aid in the detection and | | |
| | processing of "mechanical" stimuli, such as vibration, particle | | |
| | motion or pressure | | |
| Metamorphosis (in | The point in the life cycle in which crustacean larvae most | | |
| crustaceans) | dramatically change towards the final adult form. | | |
| Multiplicative effect | Used to describe competitive interactions where one stressor | | |
| model | can be further operated on probabilistically by another | | |
| | stressor, and the maximum effect cannot be greater than 100% | | |
| Particle motion | Sound waves cause alternating areas of higher and lower | | |
| | pressure in water as they propagate, which in turn causes the | | |
| | surrounding particles to move. The movement of these | | |
| | particles to allow for the movement of a sound wave is called | | |
| | particle motion, which is measured in terms of particle | | |
| | displacement, velocity or acceleration | | |
| Propagate | How far something is able to spread (e.g. the distance which | | |
| | underwater sound can be heard from the source) | | |
| Reception indicators | Behaviours used to observe whether an organism detects a | | |
| | certain stimulus | | |
| Righting reflex/time | A common behaviour to test in crustaceans involves placing | | |
| | them on their "backs", and timing how long it takes them to flip | | |
| | themselves back over (i.e. correct or "right" their position in | | |
| | the water). This can be correlated to the functioning of related | | |
| | mechanosensory organs. | | |
| Settlement (in crustacean | Crustacean larvae exist as plankton (in the water column, away | | |
| larvae) | from the seabed) for the first stages in their life cycle. When | | |
| | they develop to a late enough stage, they move to the seafloor | | |
| | to grow and become adults. | | |
| Simple comparative | Used when the resulting effect of multiple stressors is equal to | | |
| effects model | a single dominant stressor | | |
| Sound exposure level | The energy given out by an acoustic source | | |



| Sound pressure level | The pressure level created by a sound wave, compared to a | | |
|-------------------------|--|--|--|
| | reference level | | |
| Stressor | A factor or condition which causes stress to an animal | | |
| Synergistic interaction | Total effect is greater than the sum of individual effects, i.e. | | |
| effect | greater than the additive effect | | |
| Total haemocyte count | The total number of haemocytes (a type of cell) in the | | |
| | haemolymph of a crustacean | | |



Acronyms & units

| А | Amps | | | | |
|------------------|---------------------------------|--|--|--|--|
| AC | Alternating Current | | | | |
| ADD | Acoustic Deterrent Device | | | | |
| ATP | Adenosine Triphosphate | | | | |
| AUV | Autonomous Underwater Vehicle | | | | |
| B-Field | Magnetic Field | | | | |
| CBN | Continuous Broadband Noise | | | | |
| CO ₂ | Carbon dioxide | | | | |
| CPUE | Catch Per Unit Effort | | | | |
| dB | Decibel | | | | |
| DC | Direct Current | | | | |
| E-Field | Electric Field | | | | |
| EIA | Environmental Impact Assessment | | | | |
| EMF | Electromagnetic Field | | | | |
| ES | Environmental Statement | | | | |
| GHG | Greenhouse Gas | | | | |
| GW | Gigawatt | | | | |
| hr | Hour | | | | |
| HSP | Heat Shock Protein | | | | |
| HVDC | High Voltage Direct Current | | | | |
| Hz | Hertz | | | | |
| IBN | Impulsive Broadband Noise | | | | |
| iE-Field | Induced Electromagnetic Field | | | | |
| iEMF | | | | | |
| in | Inches | | | | |
| J/m ² | Joules per square metre | | | | |
| kHz | Kilohertz | | | | |
| km | Kilometre | | | | |
| kV | Kilovolt | | | | |
| kW | Kilowatt | | | | |
| L | Litre | | | | |
| lbs | Pound | | | | |
| m | Metre | | | | |
| MPa | Megapascal | | | | |



| MRE | Marine Renewable Energy |
|------|--|
| MRED | Marine Renewable Energy Device |
| msec | Millisecond |
| mT | Millitesla |
| MW | Megawatt |
| MWh | Megawatt hours |
| ORED | Offshore Renewable Energy Development |
| PCAD | Population Consequence of Acoustic Disturbance (model) |
| р-р | Peak-to-peak |
| psi | Pound per square inch |
| RMS | Root Mean Square |
| S | Second |
| SD | Standard Deviation |
| SEL | Sound Exposure Level |
| SPL | Sound Pressure Level |
| Т | Tesla |
| THC | Total Haemocyte Count |
| TNT | Trinitrotoluene |
| TTM | Time To Metamorphosis |
| UXO | Unexploded Ordnance |
| V | Volt |
| WEC | Wave Energy Converters |
| μbar | Microbar |
| μРа | Micropascal |
| μΤ | Microtesla |



1. Introduction

1.1. Offshore renewable energy devices

Anthropogenically induced (man-made) climate change from Greenhouse Gas (GHG) emissions has a significant evidence base and poses an existential threat to humanity (dubbed the "climate emergency"). This has led to many governments initiating programs for increased production of renewable or 'green' energy⁴⁹ to meet our energy demands, replacing reliance on burning fossil fuels. Offshore marine renewable energy (MRE) is seen by many governments as a vital part of meeting net zero carbon emission targets.

There are three prominent types of MRE: wave, tidal, and wind, with wind being the most common. Renewable energy structures are increasingly being located offshore due to:

- Onshore limitations
 - Planning restrictions
 - Lack of inexpensive land near population centres⁵⁰
 - Aesthetic problems⁵¹
- Major potential offshore
 - Larger amounts of energy per turbine⁵⁰
 - Significantly higher wind speeds
 - Less turbulent flow over the sea (i.e. production more efficient)
 - $\,\circ\,$ Vast open spaces to help avoid wake effects (shading effect of a turbine on those downwind of it) 52

Currently, the UK is the largest global producer of electricity from offshore windfarms and has more projects in planning or construction than any other country worldwide⁵³. The UK has agreed a target of net-zero GHG emission by 2050⁵⁴. It is estimate that to meet this target 75 GW of energy per annum would need to be produced from offshore wind by 2050, compared to the 9.9 GW produced in 2019 and the 30 GW target of 2030^{53–55}. At the end of 2019, there were 2,225 offshore wind turbines connected in the UK from 40 offshore wind farms⁵⁵ (Figure 1). The 75 GW target for 2050 may require up to 7,500 turbines⁵⁴.

The rapid increase in renewable energy in the relatively untapped marine environment⁴⁹ is not without its problems. There are social and environmental concerns^{38,49,51,56–58} including:

- Habitat loss
- Collision risks
- Increased anthropogenic noise
- Exposure to increased Electromagnetic Fields (EMF)

Unfortunately, significant gaps exist in the current knowledge of the effects of renewables on marine and freshwater organisms^{38,59,60}.



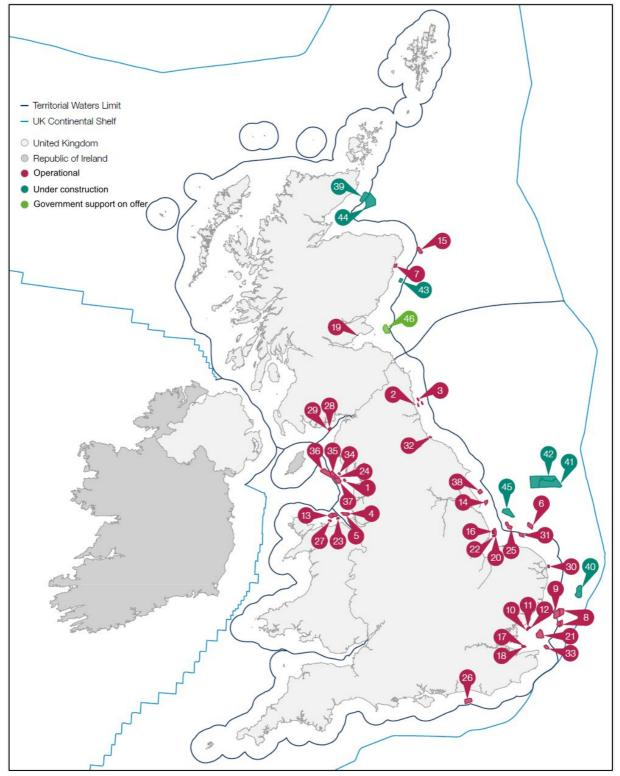


Figure 1. UK offshore wind project pipeline. Map from The Crown Estate 2018 report⁵³. See report for full details on individual wind farms (numbers indicated on map) and their capacities (From www.thecrownestate.co.uk)



1.2. Underwater sound & vibration

All aspects of Marine Renewable Energy Devices (MREDs) will generate some degree of noise within the marine environment, which may have the potential to interfere with marine organisms²¹. Other sources of anthropogenic noise come from activities such as:

- Oil and gas exploration and subsequent extraction
- Construction (e.g. offshore structures, bridges, port developments)
- Vessel noise (e.g. commercial shipping, fishing vessels, recreational vessels)
- Military operations
- Seabed mapping (e.g. oil and gas exploration, scientific, pre-construction surveys)
- Acoustic Deterrent Devices (ADDs)

Table 4 in Appendix 1 (Further background material) summarises reported source levels of some common marine anthropogenic noises.

Research into the use of underwater acoustics by marine organisms historically revolved around marine mammals, showing that they use sound for a variety of functions (including communication, finding food, and avoiding threats^{61–65}), followed by an effort to increase understanding in commercially important finfish species^{66,67}. Due to the legal protection given to marine mammals⁶⁸ the potential effects of anthropogenic noise on this group of animals is highly regulated⁶⁹, which includes licencing requirements for MREDs, and has therefore been a large driver for funding and research in this area. Despite the fact that invertebrates are incredibly numerous, accounting for a large proportion of marine biomass²¹, and of vital ecological importance (e.g. as a lower trophic level food source or as ecosystem engineers¹⁸), we know very little about their use and detection of noise or how anthropogenic noise influences them^{18,67}. It has been suggested that invertebrates may use noise to direct larval settlement once they leave their planktonic stages, avoid predators, find prey, and for orientation^{66,67,70}. Currently, how crustaceans may use and detect noise is poorly understood^{5,21}, but some studies have hypothesised that crustaceans may use noise for purposes including communication, anti-predation and warning measures, stunning prey, and defending territories^{9,71,72}.

Research to date has ascertained sensitivities of crustaceans to sound (Table 5 in Appendix 1) and vibration (Table 6 in Appendix 1), both relative to the frequency of noise; however, owing to research limitations (discussed in Section 4), these cannot be taken as conclusive detection limits, but rather provide examples representative of current literature. While some of the sensitivities in terms of frequency appear at first glance to cross-over with the frequency ranges reported from various anthropogenic sources (Table 4 in Appendix 1), the significance of this, and whether said activities may have an impact on crustaceans, is



currently unknown. For more details on different components and measures of sound, and the tables mentioned, see Appendix 1.

When sound is made it causes surrounding particles to move and transmit their movements to their neighbours. The movement of these particles to allow for the transmission of a sound wave is called particle motion, which is measured in terms of particle displacement, velocity, or acceleration^{72,73}. The movement of particles causes areas of low and high pressure within the medium (Appendix 1 – Further background material, Figure 10). Higher levels of pressure, measured as Sound Pressure Level (SPL), are perceived as louder sounds. Crustaceans are more likely to be sensitive to particle motion as they do not have any gas-filled cavities or organs which would be affected by pressure⁶⁷. The mechanisms of how crustaceans detect particle motion are unclear, but it is currently understood to involve the detection of surrounding water and sediment disturbances by mechanosensory organs⁷⁰. These organs are located in various parts of the crustacean body, including the antennae and legs⁶⁷. One of these organs, the statocyst, contains sensory hairs and structures called statoliths, and are thought to be associated with helping crustaceans maintain balance and orient themselves in the water^{73,74}.

1.3. Electromagnetic fields

MREDs are currently connected via subsea power cables, inter-turbine cables, cables to power storage banks, and export cables from deployment sites to shore (Figure 2). Subsea power cables carry electric currents via Alternating Current (AC) or Direct Current (DC) depending on transmission distance, capacity, and cost. DC cables can transmit more power than an AC cable of comparable size and over greater distances with less power loss, but with higher associated costs⁷⁵. As such, AC cables tend to be utilised more often within MRED grids, with High Voltage Direct Current (HVDC) used to export from deployment to shore. For more background on EMF around subsea cables see Appendix 1.



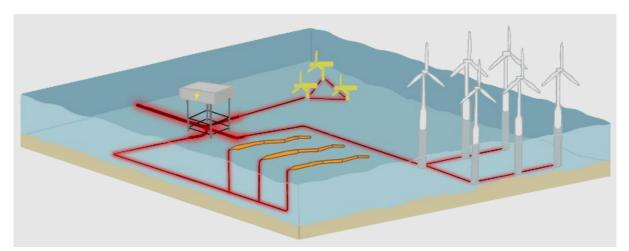


Figure 2. Illustration of subsea cables around Marine Renewable Energy Devices (MREDs). © St Abbs Marine Station.

The number of subsea cables on the seafloor worldwide has grown exponentially, with approximately 10⁶ km of cables (including telecommunication and AC and DC power cables) currently occupying the seafloor^{75,76}. As of 2015, 8,000 km of HVDC cables had been deployed on the seabed worldwide with almost 70% contained within European waters⁷⁵ (Figure 3).

EMFs not only originate from anthropogenic sources (telecommunication cables, power cables, marine renewable energy devices), but also natural sources, i.e. the Earth's natural geomagnetic field. Although many species (including crustaceans) use the Earth's geomagnetic field, primarily for navigation, the mechanisms underpinning EMF detection are unknown. Results obtained from studies that have investigated the role of the antennules, the primary chemosensory organ and crucial part of the crustacean olfactory system, were inconclusive, although appeared to confirm that antennules did not play a significant role in EMF detection^{38,43}. More recent studies have focussed on two primary mechanisms for animal EMF detection: chemically mediated magnetoreception^{77,78} and magnetite magnetoreception^{35,79-81}. Magnetite (Fe₃O₄), a mineral found in the tissues of many animals^{82–84} (including crustaceans³⁵), is thought to react with magnetic fields and, through reorientation, acts upon secondary receptors^{81,85}. A study conducted by Ernst and Lohmann³⁵ highlighted that a short magnetic pulse affected the orientation of Caribbean spiny lobsters (Palinurus argus), a change that is not thought to occur in chemically induced magnetoreception⁸⁶, suggesting magnetite crystals may be the prominent means of EMF detection in crustaceans.



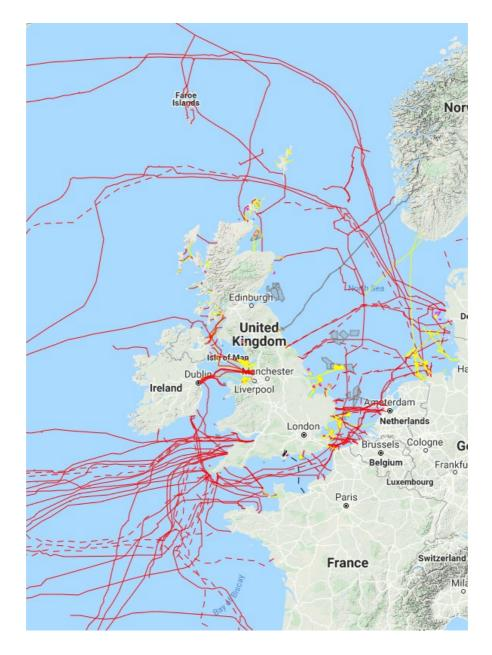


Figure 3. Subsea cables found around the United Kingdom. Red = telecommunication cables, yellow = power cables, black = proposed cables. Map produced by Kingfisher Information Service – Offshore Renewable & Cable Awareness project (*From* KIS-ORCA).



1.4. Multi-stressors

In natural systems, crustaceans will rarely be exposed to a single stressor at any point in time; therefore, it is important to consider possible effects of multiple stressors, including both natural and anthropogenic stressors ^{e.g. 87–90}. Due to the highly complex nature of the analysis and interpretation of multi-stressor experiments this is still a developing field. When exposed to multiple stressors the effects of the individual stressors can interact in different ways. Certain types of interactions can be classified broadly as additive, synergistic, or antagonistic^{90,91} (Figure 4). Meta-analyses and reviews highlight the variability in how multiple stressors interact and the large number of factors that may influence interactions. For more details on multi-stressor interaction types, effect models used in research, and the range of influencing factors that must be considered, see Appendix 1 – Further background material.

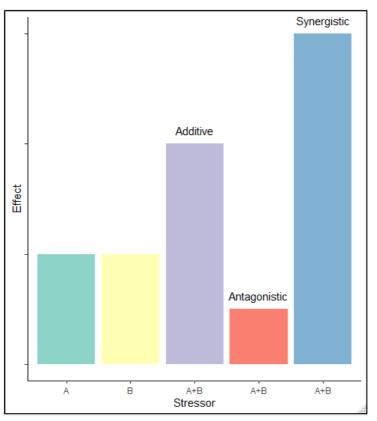


Figure 4. Conceptual diagram of multi-stressor interaction types for two stressors with the same directional effect under an additive effects model. (Adapted from Todgham and Stillman⁹⁰ and Gunderson et al.⁸⁸)



2. UK commercial crustaceans

Crustacean species in the UK that represent important commercial fisheries include:

- Brown shrimp (or North Sea prawn) (Crangon crangon)
- Edible crab (or brown crab) (*Cancer pagurus*)
- European lobster (*Homarus gammarus*)
- European spiny lobster (*Palinurus elephas*)
- Norway lobster (or langoustine, prawn, Dublin Bay prawn, scampi, nephrops) (*Nephrops norvegicus*)
- Velvet crab (Necora puber)

In 2018, crab, lobster, and Norway lobster landings from UK and foreign vessels into the UK equated to 56,800 tonnes with a value of £192.7 million⁹², with Norway lobster having the highest value (£79.1 million), followed by crabs (£69.5 million) then lobsters (£44.1 million). Given their commercial importance, there has been concern about the potential impacts of MREDs on these species on an ecological and fishery scale.

2.1. Noise

Norway lobster showed reduced burrowing and movement behaviours in response to continuous and impulsive broadband noise (i.e. simulated shipping and construction noise), and increased bioirrigation in response to shipping noise only¹⁸. These behaviours of the Norway lobster have wider ramifications as they are important for nutrient cycling in the ecosystem¹⁸ (an 'ecosystem service'). There was; however, no effect on Norway lobster tissue biochemistry¹⁸. Additional unpublished findings have been reported in two PhD theses and associated conference presentations on Norway lobster and European lobster. It has been suggested from preliminary results, that both "busy" and "occasional" boat noise alters different parts of Norway lobster larval life cycle, and leads to a reduction in stamina to evade predators⁹³. The European lobster appeared to actively avoid a noise source in a tank in both winter and summer, but to a lesser degree in winter, in which the biological drive to find shelter was thought to override disturbance to a certain extent⁹⁴.

Brown shrimp exposed to artificial white noise showed an increased feeding behaviour (likely related to a simultaneous decrease in feeding numbers of shore crabs [*Carcinus maenas*] present in the same area), but no change in feeding rate²¹. When exposed to the noises created from a working aquarium brown shrimp showed a reduction in growth and reproduction rates²³ and an increase in metabolic rates (oxygen consumption and ammonia excretion)²⁴.

European spiny lobster exposed to boat noise resulted in increased mobility and significant variations of haemolymphatic parameters, identified as biomarkers of stress^{11,14}.



For other species within the same family as UK commercially important species, seismic survey noise did not affect Dungeness crab (*Metacarcinus magister*)⁴ or Southern rock lobster (*Jasus edwardsii*)² larvae development or mortality, or American lobster (*Homarus americanus*) mortality or mechanosensory systems¹⁷. Seismic survey noise did increase American lobster feeding rate and alter their biochemistry¹⁷, and damaged Southern rock lobster statocyst, which in turn impaired their righting reflex¹³. Physiologically, seismic exposure also led to changes in the Southern rock lobster immune system, but had no effect on other haematological parameters or hepatopancreas weight¹⁶.

Although it may follow reason that the effects of anthropogenic noise seen in other crustacean species may similarly influence commercially important UK species, conflicting findings (e.g. some species showing larval effects of noise, whilst some reporting no effects) suggest that influences may be specific to smaller groups within crustaceans⁶⁷. There is the possibility that there may be inter- and intraspecific variability in the susceptibility to (and recovery from) anthropogenic noise and vibration, again precluding the ability to draw significant conclusions for UK species. It is therefore necessary for research specific to UK commercially important species to be conducted.

2.2. EMF

Scott et al.³⁸ highlighted that during exposure to a static DC EMF of the strength predicted around windfarm subsea power cables, edible crabs exhibit significant behavioural and physiological changes. A clear attraction to EMF was found to exist within this species with individuals being drawn to the emission source and significant amounts of time being spent within the EMF area. This behavioural change may come at the cost of time spent foraging for food, seeking mates, and finding shelter, potentially leading to higher predation rates, increased death due to starvation and/or decreased number of successful matings, if the behaviour persists long-term³⁸.

Within the same study a strong physiological change was noted during exposure to EMF, with significant changes in the haemolymph parameters L-Lactate and D-Glucose. D-Glucose, the primary fuel for Adenosine Triphosphate (ATP) production in crustaceans, is crucial in maintaining metabolic processes⁹⁵. L-Lactate is an indicator of anaerobic respiration, typically due to impaired gill function or hypoxic conditions⁹⁶. Changes in both parameters, which should cycle together in normal unstressed conditions⁹⁷, suggest that melatonin (a neuropeptide present in crustaceans) secretion has been altered. This has also been confirmed in several other species during exposure to EMF^{98–102}. The potential aggregation of edible crab around benthic cables and the subsequent physiological changes in L-Lactate and D-Glucose levels, brought about by EMF exposure, is a cause for concern and further



research is needed to address the many knowledge gaps that still exist for this species. For closely related species, EMF exposure had no effect on rock crabs, and showed mixed responses from Dungeness crabs^{43,103,104}.

The only peer reviewed study to date on live European lobster, conducted by Taormina et al.¹⁰⁵, found that exposure to an EMF of 0.23 mT had no adverse effects on certain behaviours; although, the study was limited to juvenile lobsters. Results of European lobster behaviour during exposure to EMF in a PhD thesis was mixed¹⁰⁶. Dissected giant axons from nerve bundles in European lobsters were not affected by EMFs, but it was suggested that nerve excitation by magnetic field influence may be mediated by a different mechanism¹⁰⁷. In the field the closely related American lobster was not affected by exposure to EMF¹⁰⁸.

Short pulses of a high strength EMF have been shown to affect the internal compass of Caribbean spiny lobster, which may affect the lobsters' ability to navigate their environment³⁵. The closely related European spiny lobster may exhibit similar results given similar behaviour and physiology; however, to date there have been no studies on this species with regards to EMF exposure within the UK to the authors knowledge.

Bochert & Zettler determined there were no significant differences in the survival of brown shrimp during a seven week exposure to a static EMF¹⁰⁹.

Even though many offshore sites introduce no-take zones around turbine arrays, with speculation that the decrease in fishing pressure, combined with the addition of artificial reefs in the form of scour protection blocks, could enhance the overall crustacean population¹¹⁰ by providing refuge and breeding areas, the behavioural changes highlighted by Scott et al.³⁸ suggest a potential lack of spillhigh attraction to the emitted EMF attraction to a simulated subsea cable. (Figure 5). This suggests that fishing



over effect from these areas due to a Figure 5. Image of Edible crab (Cancer pagurus)

zones in close proximity to subsea power cables could potentially see an overall decrease in crab numbers.



3. Literature review

3.1. Underwater sound & vibration

Details of the potential effects of noise on several crustacean parameters (behaviour, physiology, development and early life stages, reproduction, fishery catch rates and yields and mortality) are described in the following sections. Appendix 3 – Anthropogenic noise & crustacean research, provides a summary table of these papers by species.

Table 2 summarises whether anthropogenic noise and vibration had an influence on the crustacean parameters across all of the literature found. It is worth noting that some of the studies in Table 2 investigated multiple parameters in a single study (e.g. fishery catch rates, early life stages, and physiology). In these cases, each parameter was looked at individually, meaning the same study will contribute to the tally in multiple areas.

| Table 2. Summary table of the number of studies in this literature review that provide |
|--|
| evidence of the influence of anthropogenic noise and vibration on various crustacean |
| characteristics. |

| | Behaviour | Physiology | Development and early life stages | Reproduction | Fishery catch rates and yields | Mortality |
|--|-----------|------------|---|--------------|--|-----------|
| Influence recorded | 15 | 10 | 3 | 1 | 0 | 0 |
| Some influence (mixed evidence) | 3 | 2 | 0 | 0 | 0 | 0 |
| No influence | 2 | 2 | 3 | 1 | 4 | 4 |



3.1.1. Effects of noise & vibration on crustacean behaviour

Behavioural effects of noise on crustaceans has been studied most in the common European hermit crab (*Pagurus bernhardus*), with six publications, of which two focussed on vibration. These studies revealed a range of responses, including delays in reaction to predator presence³⁰ and reversal of grouping behaviour preference⁷ when exposed to shipping and boat noise. Vibration and particle motion appear to yield alterations in behaviour, e.g. causing individuals to retreat into their shells (either partially or fully)³¹, and changes in other movement behaviours known as "reception indicators"^{31,34}. Two additional studies regarded the selection of an optimal shell when individuals were placed in suboptimal shells. In hermit crabs, an optimal shell is desired highly as a means of protection from various factors, such as predation and changes in salinity⁸. The potential benefit of acquiring a better shell; however, is weighed against a period of extreme vulnerability when moving from a suboptimal shell to an optimal shell, during which time individuals are exposed to predation⁶. As such, the decision of whether to move into an optimal shell can be of vital importance, and alterations in this behaviour could have ramifications on survival and reproduction³³. It was found that shipping noise caused individuals to approach, investigate, make a decision, and enter the optimal shell more quickly⁸, but fewer individuals actually chose to take the optimal shell^{6,8}. When a predator presence was introduced, it was found that crabs with less optimal shells took longer to decide whether to switch to the optimal shell, but this was not seen when shipping noise was applied, implying a negation to the usual predator response⁶. These findings are mirrored in the Acadian hermit crab (*Pagurus*) acadianus), in which fewer individuals moved towards a newly available optimal shell when exposed to vibrations caused by simulated pile driving³³.

Other species have been reported to have important aspects of life history disrupted by anthropogenic noise sources, such as movement and anti-predation behaviour. Increased movement has been seen in a semi-terrestrial burrowing crab (*Neohelice granulata*)⁹, the mud crab (*Scylla paramamosain*)²⁰, European spiny lobsters (*Palinurus elephas*)¹⁴, and Pacific white shrimp (*Litopenaeus vannamei*)¹⁹ exposed to simulated general anthropogenic noise, simulated offshore activities, shipping noise, and simulated pile driving, respectively. The opposite was seen with an increase in resting time (plus additional time spent outside a shelter) in the common prawn (*Palaemon serratus*)¹⁵. Norway lobster behaviour saw a reduction noise, and an increase in bioirrigation in response to simulated shipping noise¹⁸. Brierley et al.³² noted that the Antarctic krill species *Euphasia superba* did not show avoidance behaviour to a research vessel compared to a much quieter Autonomous Underwater Vehicle (AUV). The vessel noise was therefore unlikely to have an effect on krill



distribution, and results of distribution surveys carried out by the research vessel in question would not be skewed by avoidance behaviour³².

The righting reflex of a crustacean is a measure of how long it takes an upturned individual to turn over (i.e. to correct or "right" their position in the water). It is an important measure of anti-predation, as the animals are moving from a vulnerable position (with the weaker underside exposed) to a position allowing for anti-predator behaviours to take place ^{13,22}. It is also indicative of whether the sensory systems involved in this reflex are damaged¹⁷. The righting reflexes of shore crabs (*Carcinus maenas*) and Southern rock lobsters (*Jasus edwardsii*) were studied with regards to shipping noise and seismic surveys (respectively) and were found to have opposing responses. A faster righting reflex was seen in shore crabs²², whilst an slower righting time was seen in the Southern rock lobster¹³. In contrast, this reflex was unaffected in American lobsters (*Homarus americanus*) in response to active seismic surveys¹⁷. In addition, reduced predator risk assessment (i.e. allowing the predator to get closer before reacting) has been noted in Caribbean hermit crabs (*Coenobita clypeatus*) exposed to boat motor playback²⁹.

Several other studies have reported influences of sound on feeding behaviours of crustaceans. Simulated shipping noise has been demonstrated to cause some individuals of common shore crab to cease their feeding²², whilst an increase in feeding rate was reported in American lobsters exposed to seismic airgun noise¹⁷. Conversely, snow crabs (*Chionoecetes opilio*) collected after an operational seismic survey were not reported to show any differences in feeding behaviours³. It has also been suggested that noise may shift competitive feeding balances. Broadband artificial white noise caused a decrease in common shore crab feeding aggregations, which was suggested to enable the incidental observed increase in feeding numbers of common/brown shrimp (*Crangon crangon*); however, no difference in feeding rates of individuals present around a food source was noted for either species²¹.

Alterations to acoustic behaviours have also been attributed to anthropogenic noise. Changes in snapping shrimp choruses in response to simulated pile driving have been reported¹⁰. Three species of snapping shrimp (*Alpheus glaber, Alpheus macrocheles,* and *Athanas nitescens*) were exposed to three SPLs of simulated pile driving, and it was found that the number and amplitude of snaps increased in response to the noise. Similarly, general "human" noise generated in the lab was found to increase the number of acoustic signals emitted by *N. granulata* crab⁹.

Potential distraction caused by noise is a proposed mechanism for these behavioural changes. It is hypothesised that crustaceans have a limited amount of attention to dedicate



to their tasks at any given time, and the introduction of anthropogenic noise may cause distraction by requiring a portion of their attention to be turned towards unfamiliar noise^{22,29}. This could elicit unusual behaviours or disproportional reactions to a threat, both of which can have further ramifications, such as increased risk of predation or loss of valuable resources^{6,7,22,29}.

Several studies demonstrated the potential of noise to influence behaviours not actually attributed to noise itself, suggesting "cross-modal" influences of anthropogenic sound (i.e. sound eliciting changes in behaviours facilitated by other senses)³³. For example, shell selection in European hermit crab⁸ and Acadian hermit crab³³ represent possible cross-modal influences, as the selection process of this vital resource utilises a combination of chemical, visual, and tactile cues. This is potentially important as it could imply indirect influences of sound on behaviours mediated by other sensory channels, possibly meaning that sound may have more complex and far-reaching influences than currently thought^{8,33}.

Overall, the reported behavioural changes could be detrimental to crustaceans if, for example:

- Increased movement or other energetic activities could cause energy reserves to be used more quickly than normal, leaving less energy available for important functions such as growth, reproductive success, and escaping from predators^{10,20,25}.
- Stressful stimuli reduce appetite and foraging behaviours²² which may decrease the likelihood of animals gaining enough nutrition. This could be particularly important for the highly competitive decapod crustaceans who are likely to lose their food source if they move away from it when disturbed²². These changes to nutrition could influence important life factors in a similar way to the reduction in energetic stores.
- Changes in feeding behaviour alter the natural balance of feeding competition in the wild²¹.
- The different distribution of individuals in the short-term lead to higher level impacts¹⁴.
- There is an increased risk of predation through disruption of anti-predator behaviours or by drawing attention with noise^{10,13,17,22,29}. Changes to noises emissions could have ramifications for communication abilities, which may influence behaviours relating to reproduction or warning others of predator presence⁹.

It is important to note; however, that on the basis of available evidence it is currently unknown whether the behavioural changes noted could be significant enough to lead to such eventualities.



3.1.2. Effects of noise on crustacean physiology

One measure of physiology is metabolism, which includes oxygen consumption. A sizedependent increase in oxygen consumption (i.e. larger responses seen in heavier individuals) has been reported in common shore crab exposed to single ship playback (although this was not seen in repeated ship playback)²⁵. This suggests that larger individuals are more susceptible to deleterious influences of acute sound. The constant "high" noise levels associated with a working aquarium have been shown to increase the oxygen consumption and ammonia excretion rates of brown shrimp²⁴. Unless an increased metabolism is accompanied by increased feeding, energetic imbalances could cause negative influences on important life factors including growth and reproduction²⁵. A reduction in brown shrimp growth rate due to metabolic changes and reduction of food intake has been postulated, although not investigated specifically²³.

Abnormal levels of some substances in the haemolymph (crustacean "blood"), tissues, or expression of particular genes can also indicate whether an animal perceives a certain stimulus as stressful or threatening. Organ "stress" can be measured by looking at physical changes to organs (such as the hepatopancreas), or by looking at the levels of some enzymes in the blood, which become higher if the associated organs are damaged¹⁷. Additional measurements of the levels of certain cells or various substances in the haemolymph can suggest that normal processes are going wrong or can be reflective of the organism's body trying to adjust to their environment and cope with stress¹⁶. Some of these parameters have also been suggested to be indicative of immune alterations, which may increase chances of infections^{11,14,16}.

Significant changes in the levels of some factors in the haemolymph have been reported in American lobster¹⁷ and Southern rock lobster¹⁶ in response to seismic air gun noise, and in common prawn¹⁵ and European spiny lobster^{11,14} in response to boat and shipping noise. *N. granulata*⁹ has also shown changes to such factors in response to laboratory generated noise mimicking general anthropogenic noise. In response to airgun noise, American lobsters also exhibited changes to the hepatopancreas (an organ in crustaceans which is similar to a combination of a pancreas and liver) four months after exposure¹⁷. At a genetic level, increases in the expression of a certain group of proteins (called Heat Shock Proteins [HSPs]) indicative of stress were noted in European spiny lobster^{11,14}, mud crab²⁰, and the common prawn¹⁵.

In contrast, some studies have shown a lack of changes to these parameters following exposure to anthropogenic sound. For example, noise mimicking offshore shipping sound (continuous and impulsive) was found to have no effect on the concentration of various substances in the tissues of Norway lobster¹⁸, and active seismic surveys were not linked



with any alterations to a range of substances measured in haemolymph and tissues, or physical changes to body structures or tissue of organs (hepatopancreas or heart) in snow crab^{3,12}. The previous study by Fitzgibbon et al.¹⁶ which showed changes in some parameters of the haemolymph of Southern rock lobster also showed a lack of effect on other factors measured in the haemolymph, and no change in the hepatopancreas index (which is a relative measure of the size of the body versus the hepatopancreas, and can indicate the nutritional condition of an animal).

Day et al.¹³ observed damage to tiny hairs on the statocysts of Southern rock lobster after exposure to seismic air guns signals. In addition, they reported that this damage did not improve even after the animals had moulted, or until the end of observation period (up to one year), suggesting that there could be longer term detrimental impacts associated with seismic air guns¹³.

3.1.3. Effects of noise & vibration on crustacean mortality, reproduction & early life stages

Reproductive abilities, egg development, and larval health are vital for populations of animals. If an imbalance is caused through an increased death rate, reduced reproductive rates, or lowered larval survival, population levels will begin to fall. Whilst no studies have indicated a direct effect of anthropogenic noise on mortality (immediate or delayed)^{3,12,17,27}, influences have been noted on early life stages and reproduction.

Varying results have been reported on the influence of artificial marine noise on crustacean development and larval fitness. Delayed metamorphosis has been reported in two estuarine species, the tunnelling mud crab (*Austrohelice crassa*) and hairy-handed crab (*Hemigrapsus crenulatus*), in response to sound emitted from tidal and wind turbines⁵. Acorn barnacles (*Balanus amphitrite*) were similarly found to show delayed metamorphosis in response to a ship anti-fouling device (the Hydro-Sonic Hull tender) which emits noise¹. The Hydro-Sonic

Hull Tender also reduced the attachment abilities of acorn barnacles (an important part of the life cycle of a barnacle, when the last larval stage finds somewhere suitable to permanently attach and become a sessile adult)¹.

Seismic air gun noise is postulated to be of particular concern regarding egg and larval development, as crustacean larvae (Figure 6) are released into the upper portion of the water **Figure 5**. Image of a European lobster



Figure 5. Image of a European lobster (*Homarus gammarus*) larvae.



column, potentially into close range of seismic surveys⁴. Air gun noise has been suggested to stunt the development of snow crab eggs¹². However, a lack of influence has also been noted on the development of snow crab larvae, or their ability to move after hatching, following a seismic survey³. These results have been mirrored in the Dungeness crab⁴ and southern rock lobster², who also did not show changes to larval development or health (including survival) following seismic air gun exposure. Fewer studies have looked specifically at the effects of noise on the reproductive capabilities of female crustacea. Lagardère²³ indicated that aquarium noise caused the time to first spawning for brown shrimp to be delayed whilst reducing the ability of individual females to spawn multiple times during the period of the study (April – June of the same year). In addition, a longer time for egg development was seen, suggesting an overall decrease in reproduction rates. It was hypothesised that these may have been indirect effects, with noise-induced stress affecting the feeding and metabolism of the females and therefore influencing reproduction, but this hypothesis was not tested. Changes to reproductive capabilities did not occur for Southern rock lobster, which did not appear to show any differences in fecundity after exposure to seismic air gun noise, as evidenced by a lack of egg bundle loss and similar average numbers of hatched larvae².

3.1.4. Effects of noise on fishery catch rates and yields

To date, no studies have indicated any effects of anthropogenic noise on UK commercial crustacean fishery catch rates or yields. However, the only source of noise studied has been seismic surveys. Four studies have evaluated the potential influences of this on several species.

Two of these studies investigated the influences of seismic surveys with regards to catch rates of snow crabs in Canada^{12,27}. The first looked at the catchability of crabs exposed to an airgun array of 3.28 lair volume, consisting of 7 airguns (2 x 0.16 l, 1 x 0.33 l, and 4 x 0.65 l). Crabs were exposed to 200-1,000 shots, and the time after exposure was 2-292 hours. Controlled fishing was conducted close to the sound source both before and after the seismic survey using fleets of 40 traps baited with squid. It was found that the catch after the seismic exposure was actually higher than before, but this was attributed to other factors unrelated to the seismic source. It is also noteworthy that "considerable variability" was noted for a number of factors (e.g. soak times for traps used and likely received level of sound by individual crabs)¹².

The second study on snow crabs was conducted around seismic surveys during two consecutive years (2015 and 2016). In both years, the airgun array was 80 l and shots were



conducted at intervals of 10 seconds at a depth of 9 m. In 2015, industrial exploration took place over five days, whereas in 2016, the survey was conducted in two hours on a single day. Industrial harvesters were used to conduct catch surveys using standard fishing practices (10 baited traps per string, placed 46 m apart) at the seismic site and a control site. Catch surveys were conducted in three trips during each year, each trip ranging between three to eight days in duration. In 2015, two of the trips took place before the survey and the third afterwards. In 2016, the seismic survey took place during one of the days on the second harvesting trip. Whilst the catch rates varied at each site and in each year, it was determined that these were likely due to other factors, or that any potential influences of seismic surveys were likely of less influence than these other factors. As such, the conclusion was that seismic surveys did not negatively affect the short- or long-term catch rates (i.e. over days or weeks) of snow crabs^{12,27}.

The bottom trawl yields of three shrimp fisheries (*Litopenaeus schmitti, Farfantepenaeus subtilis*, or *Xyphopenaeus kroyeri*) were investigated with regards to seismic surveys in Brazil. Seismic surveys were conducted in a period of a little under one month (15 March–02 April 2002) using 10.4 l arrays of four airguns, shooting at intervals of 12 seconds. The study site was split into eight sectors, and the shrimp catch rates (weight per hour and number of each species per hour) were ascertained in each sector via trawls both before and after exposure. A total of 46 trawls were conducted before seismic exposure, and 46 afterwards. Whilst the initial protocol defined that post-exposure trawls would be conducted the day after seismic exposure, sea conditions prevented this from always being the case. The maximum duration of time between seismic survey and the post-exposure trawl was three days. The final conclusion of the study was that, whilst other factors must be taken into consideration (such as the chance for shrimp from neighbouring sites to enter the study area), no significant damaging effect of seismic surveys was seen on the catch rates of these three species²⁶.

The final study analysed historic records of seismic surveys and rock lobster catch rates in western Victoria, Australia, over a period of 26 years (1978-2004)²⁸. Data were analysed by a number of site and array characteristics (number of airguns, volume, pressure, depth, number of arrays, and number of airgun shots), and an estimation of relative intensity of surveys on the seabed were ascertained. The Catch Per Unit Effort (CPUE) during the entire fishing season before and after said surveys were analysed and found them to be unaffected after seismic discharges. It was pointed out that this finding was consistent with the "limited information" regarding the influences of seismic surveys on invertebrate physiology at the time (2006). It has since been demonstrated that there may be physiological effects of "unnatural" noise on crustacean species. Furthermore, it was noted that most of the seismic surveys investigated occurred in deeper waters where effects would be "expected to be



minimal", and those which were conducted in shallower areas had lower levels of rock lobsters²⁸.

3.1.5. Summary of existing knowledge in underwater noise and vibration

A range of influences (or lack of influences) on behaviour, physiology, early life stages, and reproduction have been noted on a variety of crustaceans; however, the extent to which these changes could impact species at a population level remains unknown. To date, no effect or influence of noise or vibrations has been reported on mortality rates or fishery catch rates or yields. The lack of effects seen in such studies could be due to a number of factors, including the sound and/or vibration levels of some anthropogenic activities not being high enough to cause detrimental effects, some species being more resilient to noise and vibration than others, and study design or lack of repeated studies negating the possibility of conclusive answers. Appendix 3 – Anthropogenic noise & crustacean research, provides an overview of the noise and vibration studies performed.

Overall, this area is still relatively poorly understood, and further studies (with a focus on experimental design, ability to replicate and compare, and draw overall conclusions) are required for definitive answers to be given.

3.2. Electromagnetic fields

The range of EMF strengths that crustaceans may be able to detect is unknown. The Earth's natural geomagnetic field varies from 30 to 70 μ T¹⁶, which suggests that crustaceans are reliably able to detect EMF strengths within this range, and presumably with an acute sensitivity, particularly in those crustaceans known to undertake large scale migrations. Although, given the lack of studies investigating the detectability and sensitivity of EMF within crustaceans, the use of responses elicited throughout previous experiments provides the only insight. The lowest recorded DC field strength that elicited a response by a crustacean found within the literature was 0.1 mT by spinycheek crayfish (Orconectes limosus)³⁹ and the highest confirmed strength of 85 mT by Caribbean spiny lobster³⁵ (Figure 7). With an AC EMF the lowest recorded strength to elicit a response was 1 μ T by the Danube crayfish (Astacus leptodactylus), with the highest field strength shown to cause a response of 400 µT from the same study⁴⁸. A summary of all EMF studies to-date is found in Appendix 4 – EMF & crustacean research.

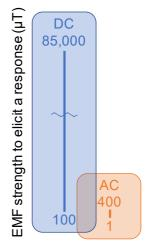


Figure 6. Highest and lowest Direct Current (DC) and Alternating Current (AC) strengths to elicit responses in crustaceans to-date.



3.2.1. Effects of EMF on crustacean behaviour

Most of the literature to date on the effects of EMF on crustaceans has focused on behavioural changes. Studies on the Caribbean spiny lobster have confirmed utilisation of the Earth's geomagnetic field during the extensive annual migrations undertaken by this species³⁶. Ernst and Lohmann³⁵ determined that short pulses of a high strength EMF can affect the internal compass of Caribbean spiny lobster, which may affect the lobsters' ability to navigate their environment. Given the prevailing thought that crustaceans sense EMF through magnetite crystals within tissue cells, this suggests that most crustaceans are likely to be sensitive to changes within magnetic fields. Several studies conducted on the Isopod, *Idotea baltica basteri*, and Amphipod, *Talorchestia martensii*^{40–42}, confirmed that behavioural changes occurred when the Earth's natural geomagnetic field was removed (i.e. creating an 'Earth zeroed field'). The organisms had difficulty identifying the ecologically efficient orientation direction (land-sea axis) resulting in more time spent exhibiting body scanning behaviour which was found to be used by Isopods and Amphipods in the detection of the magnetic symmetry plane.

Studies conducted on the Dungeness crab and edible crab have also confirmed behavioural changes during exposure to increased EMF. Both species showed increased activity when compared to non-exposed crabs, suggesting a form of restlessness, when exposed to EMF of 1 mT (Dungeness crab) and 2.8 mT (edible crab)^{38,43}. The study on Dungeness crab also found that the crabs spent less time buried in the sand, a natural behaviour involved in predator avoidance, when exposed to EMF. The study on edible crab saw an attraction to the source of the EMF, which may come at the expense of natural exploratory behaviour. Rosaria & Martin³⁷ highlighted that freshwater crab (*Barytelphusa cunicularis*) showed increased aggression and were attracted to the emission source when exposed to a low frequency EMF²⁴.

Research on the impacts of EMF exposure on European lobster behaviour is currently limited. A study by Taormina et al.¹⁰⁵ conducted on juveniles during exposure to a 200 µT EMF, found no changes in behaviour, specifically shelter-seeking behaviour. The same study acknowledges that further research is required, as different life stages may react differently to EMF exposure. An early study showed that adult lobsters were attracted to the source of an EMF (2.8 mT) and spent a higher percentage of time within the shelter exposed to EMF¹⁰⁶. The discrepancies between these two studies including different EMF strengths utilised, different life stages, and different experimental methodologies highlight the problematic nature of assessing behavioural changes based solely on current literature.

Exposure to static DC fields on the red swamp crayfish/Louisiana crawfish (*Procamburus clarkii*) has been shown to affect the efficacy of neurotransmission in the network which



mediates escape behaviour⁴⁵. This may result in EMF exposure making the internal 'escape circuit' more sensitive to external stimuli for tail-flip escape behaviour.

3.2.2. Effects of EMF on crustacean physiology

Exposure to EMF has been shown to affect a variety of physiological processes within crustaceans. Lee & Weiss⁴⁶ demonstrated that EMF exposure affected moulting in fiddler crabs (*Uca pugilator* and *Uca pugnax*). Whilst the exact processes involved in this response were unclear it was postulated that the effects of EMF on enzymatic reactions and ionic flux, in addition to electric currents present within the autotomised limb stumps, led to a delayed response in those in close proximity to the north pole EMF. Studies on the effects of EMF exposure on neurons in Danube crayfish⁴⁸, and on neurotransmission within Louisiana crawfish⁴⁵, both highlight potential changes in internal cellular state including membrane processes, mitochondrial function, glycolysis, and protein synthesis.

A link between serotonin levels and both increased aggressiveness and feeding behaviour of crustaceans has been confirmed^{37,111}. Several studies indicate that EMF effects serotonin regulation^{112,113}, suggesting EMF exposure affects the internal physiology of crustaceans which results in subsequent behavioural changes.

Melatonin has also been shown to be affected by EMF exposure in several species^{98–102} and is thought to be the primary factor responsible for the haemolymph parameter disruption found to occur in edible crab during EMF exposure.

A presumed change in melatonin levels brought about by exposure to a 2.8 mT EMF resulted in significant changes to L-Lactate and D-Glucose circadian rhythms in European lobsters¹⁰⁶. During exposure haemolymph D-Glucose concentrations were significantly elevated throughout the 24-hour experiment whilst L-Lactate concentrations were significantly elevated after a period of 12 hours. These physiological changes suggest increased anaerobic respiration and the possible onset of mild hyperglycaemia. In the same study it was determined that an immune response was being elicited during exposure to EMF with an initial significant decrease in haemocytes and subsequent increase after 24 hours of exposure compared to control lobsters. More standardised studies are required to determine the effects of chronic EMF exposure on crustacean physiology.



3.2.3. Effects of EMF on crustacean life history and development

Studies on the effects of EMF exposure on the early life history and development in crustaceans are currently lacking.

EMF exposure (2.8 mT) resulted in varying egg volumes for edible crabs compared to control crabs (i.e. unexposed) and exposed larvae were significantly smaller, but there were no statistically significant differences in hatched larval numbers, deformities, mortalities, or fitness¹⁰⁶. European lobsters exposed to EMF were found to have a significant decrease in egg volume at later stages of egg development, more larval deformities, lower larval fitness, and smaller total larval length, carapace height, and eye diameter¹⁰⁶.

Shckorbatov et al.⁴⁷ reported that exposure to EMF resulted in a higher hatching percentage from exposed brine shrimp (*Artemia* sp.) cysts. It was hypothesised that EMF exposure, acting as a stressor, promoted the activation of the dormant blastula cysts.

Given the life history of many crustacean species and the high probability of coming into contact with subsea power cables and the resultant EMF, further research needs to include early life history and development.

3.3. Multi-stressors

Various temporal and spatial regimes of noise and EMF exposure will occur during all phases of MRED survey, construction, operation, and decommissioning, with varying degrees of intensity. A review of the different noises created during an offshore wind farm's life cycle is provided by Nedwell and Howell¹¹⁴. Other reviews summarise the multiple stressors and changes that may occur from MREDs^{51,115,116}; but, to-date, there is no published literature on the combined effects of noise and EMF exposure on crustaceans. Due to the high variance in multi-stressor interaction types and the strong effect all factors have on the interaction type, it is difficult to say for certain how crustaceans may respond to combined noise and EMF stressors⁸⁷.

3.3.1. Noise & other stressors

The co-occurrence of pile-driving noise and toxic trace metal cadmium increased the adverse effects on various metabolic processes in the blood clam (*Tegillarca granosa*), but as this study did not have a treatment group which was exposed to noise only, conclusions cannot be drawn regarding the difference between individual stressors or possible interactions of multiple stressors¹¹⁷. A similar study looked at cargo-ship noise and cadmium in Pacific oysters (*Magallana gigas*), and found that while ship noise decreased the bioaccumulation



of cadmium this was likely due to oysters spending more time closed, and thereby a decrease in feeding, which also meant there was a reduction in growth rate¹¹⁸.

Dolédec and Statzner¹¹⁹ detected changes in a variety of general biological invertebrate traits in large European river reaches exposed to heavy metal pollution and cargo-ship traffic, with cargo-ship traffic dominating the changes. The authors suggest that cargo-ship traffic effects may dominate because pollutant levels may not have been high enough to be detected, or the wrong trait categories may have been used¹¹⁹.

Further research addressing the potential multi-stressor effects of anthropogenic noise and chemical pollutants on multiple levels of biological organisation within selected model species, including crustaceans, is currently ongoing¹²⁰.

There was no interaction effect of short-term elevated CO₂ in combination with boat noise on predator (dottyback, *Pseudochromis fuscus*) prey interactions (juvenile damselfish, *Pomacentrus wardi*)¹²¹ or with pile driving noise on European sea bass (*Dicentrarchus labrax*) ventilation rate or startle response¹²². This may be due to the stressors working through two different mechanisms¹²¹, or a maximum stress level being reached from one stressor¹²². To an extent (also due to a possible stress threshold), two coral reef fish (*Chromis viridis* and *Acanthrochromis polyacanthus*) have shown some increased stress to boat noise after being subject to suboptimal dietary conditions¹²³.

3.3.2. Survey

Prior to constructing MREDs various surveys of the seabed are undertaken. During this time animals may be exposed to short-term exposure of low-level noise from survey vessel(s) and equipment (e.g. multi-beam echo sounder, side scan sonar, sub-bottom profiler). Studies that look at the effects of noise on crustaceans have focused on oil and gas related seismic survey noise, which in many cases will have a higher SPL than the survey equipment used for MREDs (Table 4 in Appendix 1).

The small number of studies in this field have shown that there is no evidence of an effect of seismic surveys on the catch rates of various crustacean species^{12,26–28}. Results from other response variables have been mixed. Studies have shown no effect on adult mortality or haematological and histopathological indices^{12,16,17}, fecundity or embryonic development^{2,124}, and larval development or mortality⁴. Whereas the same studies have shown stunted development of eggs¹², increased adult feeding rate and changes in serum biochemistry¹⁷, damage to mechanosensory organs and impairment of righting reflex¹³, and changes in the immune system¹⁶.



Studies investigating ship or boat noise in isolation, have focused mainly on behavioural responses, and have seen a variety of changes, for example:

- Disrupted feeding behaviour, slower anti-predator response, and faster righting time²²
- Reduced predator risk assessment²⁹
- Reduced vigilance³⁰
- Changes in shell choice^{6,8}
- Changes in grouping behaviour⁷
- Increased time resting and time outside of shelter¹⁵
- Increased movement¹⁴

Physiological²⁵ and biochemical changes^{11,14,15} were also seen in some species of crustaceans. Shipping and boat noise has also been shown to not affect avoidance behaviour in krill (*E. superba*)³², or predator response and emergence time in the European common hermit crab³⁰.

Many of the seismic studies were conducted in the field either during industrial seismic surveys^{26–28,124} or at least with seismic survey vessels^{2,13,16}; therefore, animals would have been exposed to seismic pulses and vessel noise simultaneously, giving a final multi-stressor response.

3.3.3. Construction

During construction, crustaceans may be exposed to noise from explosive detonation, pile driving, and construction vessels and other activities. This is likely to be the noisiest phase of an MRED project¹²⁵.

The different phases of survey and construction both have the potential to effect crustacean behaviour and/or biochemistry. If the time between stressors is less than the amount of time required for recovery temporal accumulation may occur¹²⁶, and the effect(s) of the stressors may interact. Exactly how the varying stressors might interact or whether the same individuals would be exposed to all stages of survey and construction are too difficult to say without further investigation.

Playback and mechanically simulated (drubbing of bamboo pole) pile driving noise exposure affected the acoustic behaviour of snapping shrimp species¹⁰ and significantly increased the motility of whiteleg shrimp¹⁹. Some studies have used lab generated noise to simulate construction or pile driving noise, and have also found increased locomotion^{9,20} and changes in acoustic behaviour⁹; in addition to changes in gene expression²⁰, biochemical alterations



in some cases⁹ but not others¹⁸, and a case with Norway lobster when there was a reduction in movement and burrowing¹⁸.

Studies on the effects of substrate borne vibration on crustacean behaviour have found changes in chemically-guided search behaviour³³, movement of the second antenna, and onset or cessation of locomotion³⁴.

Additional stressors that crustaceans may be exposed to during construction, which may affect how they respond to noise stressors, include, but are not limited to:

- Explosions^{127,128} from the detonation of Unexploded Ordnance (UXO)
- Sediment suspension¹²⁹
- Release of heavy metals and other contaminants^{130,131}
- Dredging¹³²
- Cable laying and burying^{133,134}

3.3.4. Operation

Noise exposure during operation (running MRED and service vessels) will occur continuously for the long-term and at lower intensity than during construction, and EMF from seabed cables will be introduced, leading to the potential for simultaneous noise and EMF exposure (Figure 8). The locations for which this has the possibility of occurring will depend on the size of the EMF field around the cables and their interaction, and the distance the noise of the MRED and service vessels propagates.

The continuous nature of MRED from subsea power cables ar operation means there will be little and operational wind turbine. reprieve for animals exposed




Figure 7. An edible crab (*Cancer pagurus*) exposed simultaneously to an Electromagnetic Field (EMF) from subsea power cables and noise from a vessel and operational wind turbine.

simultaneously to potential noise and EMF stressors, which may lead to a synergistic interaction⁸⁸. Being mobile species crustaceans are capable of moving away from potential stressors, but if changes in orientation^{35,36,41,42} and movement^{43,108} behaviour due to altered EMFs (including attraction to EMF³⁸) are stronger than the desire to move away from noise,



there is the potential these stressors may interact. The noise generated from vessels servicing MREDs also has the potential to affect crustacean behaviour^{6–8,15,22,29,30}. However, there are also examples of shipping and boat noise and EMF having no effect on crustacean behaviour^{30,32,104}, survival¹⁰⁹, and fisheries^{12,26–28,103}.

Pine et al.⁵ found turbine noise delayed the median Time To Metamorphosis (TTM) by at least 18 h in estuarine crabs (*A. crassa* and *H. crenulatus*), and EMF has been shown to effect brine shrimp hatching and larvae⁴⁷. Taormina et al.¹⁰⁵ found juvenile European lobsters did not exhibit any change of behaviour when submitted to an artificial magnetic field gradient.

Hubert et al.²¹ found white noise reduced the cumulative counts of the common shore crab that aggregated at a food item, and Wale et al.²² saw a disruption in shore crab feeding behaviour when exposed to shipping noise, whilst Rosaria and Martin³⁷ found low frequency EMF induced freshwater crabs to increase their feeding rate.

Physiological^{25,38} and biochemical^{11,14,15} changes were also seen in some species of crustaceans during exposure to noise and EMF separately; therefore, there is the possibility that these responses may interact.

Possible additional stressors during MRED operation that may also interact with the potential effects of noise and EMF include:

- Leaching of anti-fouling paint
- Possible leaks and spills (i.e. hydraulic fluid)
- Temperature increase around cables
- Changes in sediment transport and deposition¹¹⁶

Additional changes to the surrounding habitat will also occur from the physical presence of the MRED structures in the sea and fishing restrictions within and around the MREDs^{110,116,135}. Scour protection around the base of MREDs to reduce erosion acts as artificial reefs and subsequently creates up to 2.5 times more habitat than that lost by array installation, albeit it may be of a different character¹³⁶. MREDs may; therefore, increase biodiversity through new habitat creation^{135,137,138}. Various crustaceans and life stages have been found on the hard substrate of monopiles^{139–142}. Langhamer and Wilhelmsson¹¹⁰ showed that a significantly higher abundance of fish and crabs were present on the turbine foundations compared to the surrounding soft bottoms. A five-fold increase was seen in the number of edible crabs present when holes were drilled into the scour zones. Krone et al.^{143,144} showed that edible crab numbers doubled on turbines with scour protection zones. Horns Rev offshore windfarm in Denmark saw an increase in edible crab total biomass during the first few years of operation¹⁴⁰.



In the short-term, Offshore Wind Farm Egmond aan Zee in the Netherlands had no statistically significant differences in benthic communities inside the finished windfarm compared to reference areas outside the windfarm¹⁴⁵, but later on they saw a considerable increase in small crustacean species (order Amphipoda) on the hard substrate of the monopiles and scour protection layer¹³⁸.

This increased capacity for benthic and pelagic organisms, combined with the no-take fishery zones (typically 50 m from turbines, and often surrounding the entire array of turbines) commonly implemented around offshore windfarms may cause a spill-over effect, with nearby fished areas possibly seeing an increase in catch^{146–149}. However, further research is needed to determine what impact the deployments and subsequent increased noise, vibration, and EMF will have on crustaceans.

3.3.5. Decommissioning

Effects during decommissioning will likely be similar to those during construction, with relatively short-term noise stressors from increased vessel activity. Some sites may also consider refurbishments or repowering (i.e. replacing existing turbines with more powerful ones), which may involve additional pile driving noise.

During all stages, crustaceans may also be exposed to other anthropogenic stressors (i.e. global climate change) at the same time as noise and EMF exposure, which could lead to a more intense negative effect^{87,150}.



4. Knowledge gaps & future research

4.1. Limitations & knowledge gaps

There are significant gaps in knowledge surrounding the use and detection of sound and vibration in crustaceans and the potential influence of anthropogenic activities, despite their commercial importance and the fact that influences in the lower trophic levels could have knock on effects for animals further up food webs⁷².

The background research into the sensitivity of crustaceans to noise and vibration highlights our limited understanding of how these creatures detect and utilise noise. The studies tended to focus on observing behavioural indices in a narrow range of frequency, as opposed to exposing individuals to a wide range of noise and determining full detection ranges.

Another factor preventing the ability to draw conclusions from existing research is a lack of consistency across studies. There is considerable variation in experimental design, sound parameters measured, and units used for reported parameters, which cannot be compared directly. In addition, some papers lack robust reporting of methodologies and measured parameters¹⁵¹, an issue in both noise and EMF research. Such issues preclude the ability to repeat studies, or derive direct comparisons between studies or any overall conclusions^{67,74,152}.

The inconsistency of measured sound parameters calls into question the value of previous research, as it has been argued that the selection of parameters has been largely inappropriate to study crustaceans^{72,73}. Vibration and particle motion, the aspects of sound important to crustaceans^{67,74}, have been particularly understudied⁷³, showing a lack of defined measures or techniques¹⁶. SPL, which is relevant for marine mammals and finfish, and often used in licencing stipulations, has been the most widely measured parameter of anthropogenic noise in crustacean research, even though it has been suggested that the pressure components of sound may not be as influential to crustaceans and other invertebrates owing to the lack of gas-filled organs or cavities^{34,72,74}.

Despite likely being of large influence on crustaceans due to significant increases to vibration and particle motion, pile driving noise has only been considered in a few papers. In addition, only one paper specifically observed effects of the running noise of tidal and wind turbines, despite the increasing rate of wind turbine development.

There are also clear gaps in the literature of the effects of EMF on crustaceans worldwide. The few studies available on UK species were conducted using different types and strength of EMF, experimental methodology, and assessed different experimental parameters,



making comparisons difficult. The differences in results obtained between species that occupy similar biological niches such as edible crabs and European lobsters highlights the importance of species-specific studies as opposed to biological categorisation currently utilised within Environmental Impact Assessments (EIAs). More importantly however, is the need for standardised methodology and EMF strengths to allow for easier comparisons and ultimately more informed management. There is a lack of in situ EMF measurements around subsea power cables and MRED deployments, which most likely accounts for the large variety in experimental values used in research. To date most values have been derived from computer models designed to predict EMF discharge and subsequent field strengths based on cable type, length, current, and capacity.

Another necessary area explored by relatively few papers is the combined and long-term cumulative effects of noise¹⁵³ and EMF. Practically nothing is known about the cumulative impacts of the anthropogenic soundscape on crustaceans¹⁵⁴ or how organisms may recover from sound¹⁸, including whether chronic exposure to anthropogenic noise allows for habituation or behavioural changes to accommodate the increased noise⁷⁰, or whether it prevents recovery. The interplay of multiple sources of anthropogenic sounds and EMF all at once, or in succession, and acute or chronic in nature, is all unknown.

4.2. Future research

Currently, the sound sections in EIAs for various human activities show a lack of consideration for crustacean species. The knowledge gaps in noise and EMF research require addressing if EIAs are to be effective. In order to collect useful data for EIAs and to determine whether regulatory criteria are needed for the impacts of anthropogenic noise and EMF on crustacean species, the following is required:

- **Standardisation of experimental design**⁷² perhaps encompassing a combination of field, caged, and laboratory-based studies (in order to overcome the difficulties associated with each method^{8,13,27,74,155})
- Evaluation of relevant sound components (i.e. particle motion) that influence crustaceans, with the aim of developing an understanding of the detection ranges of individual species within these parameters^{67,72,73,156–158}
- Increase the understanding of different types of anthropogenic noise sources
- Realistic EMF strengths from standardised field measurements
- Noise and EMF multi-stressor experiments with real world timescales and levels in order to gain an understanding of the multi-stressor effect model (additive, simple



comparative, multiplicative) and type of interaction (e.g. additive, synergistic, antagonistic) noise and EMF may have on crustaceans^{159,160}

- **Species specific research** on commercially important species, or a broader range of species, contexts, locations, etc. to allow for possible cross-species predictions^{67,161}
- Long term studies, considering response duration, recovery time, adaptation, and possible population level effects^{67,154,159,162}
- Identification of most vulnerable groups within a population of the same species, in order to draw conclusions for the population level sensitivity¹⁶¹ (e.g. whether berried ["pregnant"] females are more susceptible to anthropogenic sound than un-berried females, whether larger or smaller individuals are affected to a greater extent, whether the development and early larval stages are affected, etc.¹⁶³)
- Identify whether populations are potentially always vulnerable or whether particular **spatial or temporal factors** may dictate times or areas of higher sensitivity⁷⁰
- A mechanistic, integrative approach, considering behavioural changes along with their physiological and genetic bases¹⁵⁴
- **MRED monitoring** with adequate baseline and controls, and data made publicly available¹⁶⁴

It is only with a greater comprehension of the underlying mechanisms of how noise and EMF act on physiological and ecological processes of crustaceans and the wider ecosystem that an understanding of the possible multi-stressor effects with be gained^{159,165–167} and predictions can be developed for management and mitigation¹⁵⁴.

Potential means of filling existing knowledge gaps have been postulated by numerous groups. For example, Miller et al.¹⁶⁸ have demonstrated provisionally the use of modelling pile driving ranges of influence. Three different types of waves omitted from pile driving strikes were modelled in order to ascertain detection ranges of crustaceans and groundfish. They concluded that the reported levels of exposure influencing American lobster¹⁷ could be found up to 500 m from the pile driving site, but stressed the complex reality of the situation. In addition, they estimated the particle velocity associated with pile driving out to 400 m from the site, which would be valuable knowledge for research into potential impacts on crustaceans¹⁶⁸.

Another possible methodology could be the use of passive acoustic monitoring (historically used for cetaceans). This has been proposed to be of potential benefit to noise-related research in crustaceans as it can identify overlaps between natural crustacean-borne noise and anthropogenic sounds, as well as an aid for monitoring purposes⁷¹. Research within this area will be species specific.



Hawkins & Popper⁷² postulate the application of the Population Consequences of Acoustic Disturbance model (PCAD) to crustaceans, a procedure for assessing the influence of sound, which has been applied to marine mammals and one example of fish. The development of such criteria, or use of other models, may be able to help inform potential protection measures, such as those currently existing for marine mammals (e.g. noise limits for activities, exclusion zones which dictate that such animals cannot be within a certain radius of the activity), as well as the testing of existing marine mammal mitigation methods (Table 3), or the development of new ideas^{157,169} for crustaceans, if required. To use a PCAD model the following information is required¹⁷⁰:

- Characterise relevant acoustic signals.
- Describe resulting physical, physiological or behavioural changes.
- Determine any life functions or essential activities that are affected.
- Investigate change in vital rates that will impact populations.
- Examine population impacts which affect subsequent generations.

Côté et al.¹⁵⁹ note the practicality of reducing levels of stressors instead of completely removing a single stressor. Depending on the type of interaction, the reduction of local stressors can be extremely beneficial for local ecosystems when concurrently faced with global stressors, that are more difficult for local policy makers to control^{150,159,160,171–174}.

Until future research fills in current knowledge gaps to better understand how noise and EMF may affect UK commercially important species no crustacean specific mitigation recommendations can be made. Some of the noise mitigation methods used for marine mammals (Table 3) may inadvertently minimise potential impacts on crustaceans, but no work has been done in this area with regards to crustaceans. Results from noise research on crustaceans are extremely mixed and little has been conducted on particle motion; therefore, suggested mitigation methods could be unnecessary, ineffective, or impractical. For example, stopping wind farm construction during the larval development of all crustaceans could leave a very small window of opportunity to install any MREDs. Female European lobsters can be berried from early autumn until summer¹⁷⁵, and it is unknown what levels of particle motion, if any, have an effect on larval development and subsequent population numbers. This type of biological information for local species needs to be discussed for specific proposed MRED sites within EIAs. Certain mitigation methods used for marine mammals will not be effective for crustaceans; for example, those based on visual observations of the sea surface, such as those carried out by marine mammal observers, to detect presence of animals used to then advise survey/construction activities will be ineffective for detecting crustaceans (i.e. small animals that live on the seabed).



Similarly, until there is an understanding of what EMF strengths affect UK commercially important species, a specific amount of cable shielding cannot be recommended, as 'safe' levels are unknown. To date the only industry standard technique for reducing EMF emissions on the seabed is to bury the cable¹⁷⁶. This technique, however, does not change the EMF in terms of field size or strength; it simply relocates it further within the benthos, thus reducing the detectable field on the seafloor. Cable burials are dependent upon substrate type, seafloor topography, and distance the cable will travel, in addition to any regulations within protected areas it may pass through. Cables are typically buried between 30 cm and 3 m. The lack of studies identifying the true effects of burying the cable hinders the conclusions that can be drawn about impact mitigation, particularly on benthos dwelling crustaceans.

Table 3. Summary of mitigation measures used to minimise potential effects of anthropogenic noise on marine mammals and information required to effectively implement mitigation measures. Information taken from reviews and reports^{72,157,169,177–180}.

| The animals | | The sound | | |
|--|--|--|--|--|
| Species specific research on effects of stressors | Response to exposure (e.g. behavioural, physiological, and genetic) Duration of response Adaptation Consequence to population | Comprehensive numerical model of sound fields | Specific and relevant sound characteristics and how it/they will spread in the environment | |
| Biological information to minimise effect | Identify: • Critical habitat • Migration routes • Reproductive periods • Sensitive life stages | Changes to sound source to minimise effect | Reducing unwanted and damaging sound or setting noise criteria May be specific aspects of the sound only (e.g. level, duration, duty cycle, etc or particle motion for crustaceans) Changes to propeller or other aspects of propulsion system Activity reductions (e.g. fewer larger vessels or turbines) Alternative sound sources Hydraulic pile driving instead of impulsive pile driving BLUE piling technology (www.ihciqip.com) | |



| | Sound shielding technology Plastic wrapping Bubble curtains May not be effective in many instances (i.e. short piles or shallow water only) |
|--|--|
| | Aversive techniques Ramp-up Soft-start Acoustic Deterrent Device (ADD) |
| | Safety zones Visual sightings Passive acoustic monitoring Active acoustic monitoring |



5. References

- 1. Branscomb, E. S. & Rittschof, D. An investigation of low frequency sound waves as a means of inhibiting barnacle settlement. *J. Exp. Mar. Bio. Ecol.* **79**, 149–154 (1984).
- Day, R. D., McCauley, R. D., Fitzgibbon, Q. P. & Semmens, J. M. Seismic air gun exposure during early-stage embryonic development does not negatively affect spiny lobster *Jasus edwardsii* larvae (Decapoda:Palinuridae). *Sci. Rep.* 6, 1–9 (2016).
- DFO Canada. Potential impacts of seismic energy on snow crab. *Habitat Status Rep.* 1– 5 (2004). doi:Can. Sci. Advis. Sec. Habitat Status Report 2004/003
- Pearson, W. H., Skalski, J. R., Sulkin, S. D. & Malme, C. I. Effects of seismic energy releases on the survival and development of zoeal larvae of Dungeness crab (Cancer magister). *Mar. Environ. Res.* 38, 93–113 (1994).
- 5. Pine, M. K., Jeffs, A. G. & Radford, C. A. Turbine sound may influence the metamorphosis behaviour of estuarine crab megalopae. *PLoS One* **7**, (2012).
- 6. Tidau, S. & Briffa, M. Distracted decision makers: Ship noise and predation risk change shell choice in hermit crabs. *Behav. Ecol.* **30**, 1157–1167 (2019).
- 7. Tidau, S. & Briffa, M. Anthropogenic noise pollution reverses grouping behaviour in hermit crabs. *Anim. Behav.* **151**, 113–120 (2019).
- 8. Walsh, E. P., Arnott, G. & Kunc, H. P. Noise affects resource assessment in an invertebrate. *Biol. Lett.* **13**, (2017).
- 9. Filiciotto, F. *et al.* Are semi-terrestrial crabs threatened by human noise? Assessment of behavioural and biochemical responses of *Neohelice granulata* (Brachyura, Varunidae) in tank. *Mar. Pollut. Bull.* **137**, 24–34 (2018).
- Spiga, I. Acoustic response to playback of pile-driving sounds by snapping shrimp. in The Effects of Noise on Aquatic Life II. Advances in Experimental Medicine and Biology, vol 875 (eds. Popper, A. N. & Hawkins, A.) 273–279 (Springer, 2016). doi:10.1007/978-1-4939-2981-8
- 11. Celi, M. *et al.* Shipping noise affecting immune responses of European spiny lobster (*Palinurus elephas*). *Can. J. Zool.* **93**, 113–121 (2015).
- 12. Christian, J. R., Mathieu, A., Thomson, D. H., White, D. & Buchanan, R. A. *Effect of seismic energy on snow crab* (Chionoecetes opilio). (2003).
- 13. Day, R. D., McCauley, R. D., Fitzgibbon, Q. P., Hartmann, K. & Semmens, J. M. Seismic air guns damage rock lobster mechanosensory organs and impair righting reflex. *Proc.*



R. Soc. B Biol. Sci. **286**, (2019).

- 14. Filiciotto, F. *et al.* Behavioural and biochemical stress responses of *Palinurus elephas* after exposure to boat noise pollution in tank. *Mar. Pollut. Bull.* **84**, 104–114 (2014).
- Filiciotto, F. *et al.* Underwater noise from boats: Measurement of its influence on the behaviour and biochemistry of the common prawn (*Palaemon serratus*, Pennant 1777). *J. Exp. Mar. Bio. Ecol.* **478**, 24–33 (2016).
- 16. Fitzgibbon, Q. P., Day, R. D., McCauley, R. D., Simon, C. J. & Semmens, J. M. The impact of seismic air gun exposure on the haemolymph physiology and nutritional condition of spiny lobster, *Jasus edwardsii*. *Mar. Pollut. Bull.* **125**, 146–156 (2017).
- Payne, J. F. et al. Pilot study on the effects of seismic air gun noise on lobster (Homarus americanus). Canadian Technical Report of Fisheries and Aquatic Sciences No. 2712. (2007).
- Solan, M. *et al.* Anthropogenic sources of underwater sound can modify how sediment-dwelling invertebrates mediate ecosystem properties. *Sci. Rep.* 6, 20540 (2016).
- Zhou, W., Xu, X., Tu, X. & Chen, Y. Preliminary exploration for effects of sound stimulus on the movement behavior of Litopenaeus vannamei. in 2016 IEEE/OES China Ocean Acoustics Symposium, COA 2016 4–9 (IEEE, 2016). doi:10.1109/COA.2016.7535775
- 20. Zhou, W., Huang, X. & Xu, X. Changes of movement behavior and HSP70 gene expression in the hemocytes of the mud crab (*Scylla paramamosain*) in response to acoustic stimulation. *Mar. Freshw. Behav. Physiol.* **51**, 3–14 (2018).
- 21. Hubert, J. *et al.* Effects of broadband sound exposure on the interaction between foraging crab and shrimp A field study. *Environ. Pollut.* **243**, 1923–1929 (2018).
- 22. Wale, M. A., Simpson, S. D. & Radford, A. N. Noise negatively affects foraging and antipredator behaviour in shore crabs. *Anim. Behav.* **86**, 111–118 (2013).
- 23. Lagardère, J. Effects of noise on growth and reproduction of *Crangon crangon* in rearing tanks. *Mar. Biol.* **71**, 177–185 (1982).
- 24. Regnault, M. & Lagardère, J.-P. Effects of ambient noise on the metabolic level of *Crangon crangon* (Decapoda, Natantia). *Mar. Ecol. Prog. Ser.* **11**, 71–78 (1983).
- 25. Wale, M. A., Simpson, S. D. & Radford, A. N. Size-dependent physiological responses of shore crabs to single and repeated playback of ship noise. *Biol. Lett.* **9**, 20121194



(2013).

- Andriguetto-Filho, J. M., Ostrensky, A., Pie, M. R., Silva, U. A. & Boeger, W. A. Evaluating the impact of seismic prospecting on artisanal shrimp fisheries. *Cont. Shelf Res.* 25, 1720–1727 (2005).
- 27. Morris, C. J., Cote, D., Martin, B. & Kehler, D. Effects of 2D seismic on the snow crab fishery. *Fish. Res.* **197**, 67–77 (2018).
- 28. Parry, G. D. & Gason, A. The effect of seismic surveys on catch rates of rock lobsters in western Victoria, Australia. *Fish. Res.* **79**, 272–284 (2006).
- 29. Chan, A. A. Y. H., Giraldo-Perez, P., Smith, S. & Blumstein, D. T. Anthropogenic noise affects risk assessment and attention: The distracted prey hypothesis. *Biol. Lett.* **6**, 458–461 (2010).
- 30. Nousek-McGregor, A. E. & Mei, F. T. L. Does noise from shipping and boat traffic affect predator vigilance in the European common hermit crab? in *The Effects of Noise on Aquatic Life II* (eds. Popper, A. N. & Hawkins, A.) 767–774 (Advances in Experimental Medicine and Biology 875, 2016). doi:10.1007/978-1-4939-2981-8
- Roberts, L. & Breithaupt, T. Sensitivity of crustaceans to substrate-borne vibration. in *The Effects of Noise on Aquatic Life II* (eds. Popper, A. N. & Hawkins, A.) 925–931 (Springer Science + Business Media New York, 2016). doi:10.1007/978-1-4939-2981-8_114
- 32. Brierley, A. S. *et al.* An investigation of avoidance by Antarctic krill of RRS James Clark Ross using the Autosub-2 autonomous underwater vehicle. *Fish. Res.* **60**, 569–576 (2003).
- 33. Roberts, L. & Laidre, M. E. Finding a home in the noise: Cross-modal impact of anthropogenic vibration on animal search behaviour. *Biol. Open* **8**, (2019).
- Roberts, L., Cheesman, S., Elliott, M. & Breithaupt, T. Sensitivity of *Pagurus* bernhardus (L.) to substrate-borne vibration and anthropogenic noise. J. Exp. Mar. Bio. Ecol. 474, 185–194 (2016).
- 35. Ernst, D. A. & Lohmann, K. J. Effect of magnetic pulses on Caribbean spiny lobsters: Implications for magnetoreception. *J. Exp. Biol.* **219**, 1827–1832 (2016).
- 36. Lohmann, K. *et al.* Magnetic orientation of spiny lobsters in the ocean: experiments with undersea coil systems. *J. Exp. Biol.* **198**, 2041–2048 (1995).
- 37. Rosaria, J. C. & Martin, E. R. Behavioral changes in freshwater crab, Barytelphusa



cunicularis after exposure to low frequency electromagnetic fields. *World J. Fish Mar. Sci.* **2**, 487–494 (2010).

- 38. Scott, K., Harsanyi, P. & Lyndon, A. R. Understanding the effects of electromagnetic field emissions from Marine Renewable Energy Devices (MREDs) on the commercially important edible crab, *Cancer pagurus* (L.). *Mar. Pollut. Bull.* **131**, 580–588 (2018).
- 39. Tański, A., Formicki, K., Śmietana, P., Sadowski, M. & Winnicki, A. Sheltering behaviour of spinycheek crayfish (*Orconectes limosus*) in the presence of an artificial magnetic field. *Bull. Fr. La Pech. La Piscic.* **376–377**, 787–793 (2005).
- 40. Ugolini, A. Relationship between compass systems of orientation in equatorial sandhoppers. *Anim. Behav.* **62**, 193–199 (2001).
- 41. Ugolini, A. Equatorial sandhoppers use body scans to detect the earth's magnetic field. *J. Comp. Physiol. A Neuroethol. Sensory, Neural, Behav. Physiol.* **192**, 45–49 (2006).
- 42. Ugolini, A. & Pezzani, A. Magnetic compass and learning of the Y-axis (sea-land) direction in the marine isopod Idotea baltica basteri. *Anim. Behav.* **50**, 295–300 (1995).
- 43. Woodruff, D., Schultz, I., Marshall, K., Ward, J. & Cullinan, V. Effects of electromagnetic fields on fish and invertebrates. Task 2.1.3: Effects on aquatic organisms. Fiscal year 2011 progress report. Environmental effects of marine and hydrokinetic energy. (2012). doi:10.2172/1046333
- 44. Ye, S. R., Yang, J. W. & Chen, C. M. Effect of Static Magnetic Fields on the Amplitude of Action Potential in the Lateral giant Neuron of Crayfish. *Int. J. Radiat. Biol.* **80**, 699–708 (2004).
- 45. Yeh, S. R., Yang, J. W., Lee, Y. T. & Tsai, L. Y. Static magnetic field expose enhances neurotransmission in crayfish nervous system. *Int. J. Radiat. Biol.* **84**, 561–567 (2008).
- 46. Lee, P. H. & Weis, J. S. Effects of magnetic fields on regeneration in fiddler crabs. *Biol. Bull.* **159**, 681–691 (1980).
- 47. Shckorbatov, Y. *et al.* Electromagnetic field effects on Artemia hatching and chromatin state. *Cent. Eur. J. Biol.* **5**, 785–790 (2010).
- 48. Uzdensky, A. B. & Kutko, O. Y. Effect of weak extremely low frequency magnetic field on isolated crayfish stretch receptor neuron: Nonlinear dependence on field amplitude and frequency. *Electro- and Magnetobiology* **16**, 267–279 (1997).



- 49. Inger, R. *et al.* Marine renewable energy: Potential benefits to biodiversity? An urgent call for research. *J. Appl. Ecol.* **46**, 1145–1153 (2009).
- 50. Bilgili, M., Yasar, A. & Simsek, E. Offshore wind power development in Europe and its comparison with onshore counterpart. *Renew. Sustain. Energy Rev.* **15**, 905–915 (2011).
- 51. Gill, A. B. Offshore renewable energy: Ecological implications of generating electricity in the coastal zone. *J. Appl. Ecol.* **42**, 605–615 (2005).
- 52. Chowdhury, S., Zhang, J., Messac, A. & Castillo, L. Unrestricted wind farm layout optimization (UWFLO): Investigating key factors influencing the maximum power generation. *Renew. Energy* **38**, 16–30 (2012).
- 53. The Crown Estate. *Offshore wind operational report. January-December 2018*. (2019). doi:10.1016/B978-0-12-410422-8.00003-0
- 54. Committee on Climate Change. *Net Zero: The UK's contribution to stopping global warming*. (2019).
- 55. WindEurope. *Offshore wind in Europe: Key trends and statistics 2019.* (2020). doi:10.1016/s1471-0846(02)80021-x
- 56. Boehlert, G. W., McMurray, G. R. & Tortorici, C. E. Ecological effects of wave energy development in the Pacific Northwest. in *U.S. Dept. Commerce, NOAA Tech. Memo. NMFS-F/SPO-92* 174 (2008).
- 57. Cada, G. *et al.* Potential impacts of hydrokinetic and wave energy conversion technologies on aquatic environments. *Fisheries* **32**, 174–181 (2007).
- 58. Pelc, R. & Fujita, R. M. Renewable energy from the ocean. *Mar. Policy* **26**, 471–479 (2002).
- 59. Cada, G. F., Bevelhimer, M. S., Riemer, K. P. & Turner, J. W. Effects on freshwater organisms of magnetic fields associated with hydrokinetic turbines. ORNL/TM-2011/244 (2011).
- Dannheim, J. *et al.* Benthic effects of offshore renewables: identification of knowledge gaps and urgently needed research. *ICES J. Mar. Sci.* 1–17 (2019). doi:10.1093/icesjms/fsz018
- 61. Todd, V., Todd, I., Gardiner, J. & Morrin, E. Introduction. in *Marine Mammal Observer* & *Passive Acoustic Monitoring Handbook* 1–32 (Pelagic Publishing, 2015).
- 62. Richardson, W. J., Greene Jr, C. R., Malme, C. I. & Thomson, D. H. Marine Mammals



and Noise. Marine Mammals and Noise (Elsevier Inc., 1995). doi:10.1016/C2009-0-02253-3

- 63. Vigness-Raposa, K. J., Scowcroft, G., Morin, H. & Knowlton, C. Underwater Acoustics for Everyone. *Acoust. Today* **10**, 50–59 (2014).
- Dudzinski, K. M., Thomas, J. A. & Gregg, J. D. Communication in marine mammals. in Encyclopedia of Marine Mammals (eds. Perrin, W. F., Würsig, B. & Thewissen, J. G. M.) 260–269 (Elsevier Ltd, 2009). doi:10.1016/B978-0-12-373553-9.00064-X
- 65. Tyack, P. L. Marine Mammal Acoustic Behavior. *Acoust. Today* **13**, 44–51 (2017).
- 66. Stanley, J. A. & Jeffs, A. G. Ecological impacts of anthropogenic underwater noise. *Stress. Mar. Environ.* 282–298 (2016). doi:10.1093/acprof:oso/9780198718826.003.0016
- Edmonds, N. J., Firmin, C. J., Goldsmith, D., Faulkner, R. C. & Wood, D. T. A review of crustacean sensitivity to high amplitude underwater noise: Data needs for effective risk assessment in relation to UK commercial species. *Mar. Pollut. Bull.* 108, 5–11 (2016).
- 68. Council Directive 92/43/EEC of 21 May 1992 on the conservation of natural habitats and of wild fauna and flora. *Off. J. L 206* 7–50 (1992).
- 69. Joint Nature Conservation Committee. *Statutory nature conservation agency protocol for minimising the risk of injury to marine mammals from piling noise*. (2010). doi:10.1016/j.marpol.2007.05.005
- 70. de Soto, N. A. & Kight, C. Physiological effects of noise on aquatic animals. *Stress. Mar. Environ.* 135–158 (2016). doi:10.1093/acprof:oso/9780198718826.003.0008
- Staaterman, E. Passive acoustic monitoring in benthic marine crustaceans: a new research frontier. in *Listening in the Ocean* (eds. Au, W. W. L. & Lammers, M. O.) 325–333 (Springer Science + Business Media New York, 2016). doi:10.1007/978-1-4939-3176-7_13
- Hawkins, A. D. & Popper, A. N. A sound approach to assessing the impact of underwater noise on marine fishes and invertebrates. *ICES J. Mar. Sci.* 74, 635–651 (2017).
- 73. Popper, A. N. & Hawkins, A. D. The importance of particle motion to fishes and invertebrates. *J. Acoust. Soc. Am.* **143**, 470–488 (2018).
- 74. Carroll, A. G., Przeslawski, R., Duncan, A., Gunning, M. & Bruce, B. A critical review of



the potential impacts of marine seismic surveys on fish & invertebrates. *Mar. Pollut. Bull.* **114**, 9–24 (2017).

- 75. Taormina, B. *et al.* A review of potential impacts of submarine power cables on the marine environment: knowledge gaps, recommendations and future directions. *Renew. Sustain. Energy Rev.* **96**, 380–391 (2018).
- 76. Ardelean, M. & Minnebo, P. *HVDC Submarine Power Cables in the World; Report EUR* 27527 EN. EU Commission (2015). doi:10.2790/95735
- 77. Maeda, K. *et al.* Chemical compass model of avian magnetoreception. *Nature* **453**, 387–390 (2008).
- 78. Liedvogel, M. & Mouritsen, H. Cryptochromes A potential magnetoreceptor: What do we know and what do we want to know? *J. R. Soc. Interface* **7**, S147–S162 (2010).
- 79. Kirschvink, J. L., Walker, M. M. & Diebel, C. E. Magnetite-based magnetoreception. *Curr. Opin. Neurobiol.* **11**, 462–467 (2001).
- 80. Walker, M. M. A model for encoding of magnetic field intensity by magnetite-based magnetoreceptor cells. *J. Theor. Biol.* **250**, 85–91 (2008).
- 81. Winklhofer, M. & Kirschvink, J. L. A quantitative assessment of torque-transducer models for magnetoreception. *J. R. Soc. Interface* **7**, S273–S289 (2010).
- 82. Lohmann, B. Y. K. J. Magnetic remanence in the Western Atlantic spiny lobster, Panulirus Argus. J. Exp. Biol. **113**, 29–41 (1984).
- Walker, M. M. *et al.* Structure and function of the vertebrate magnetic sense. *Nature* 390, 371–376 (1997).
- 84. Shaw, J. *et al.* Magnetic particle-mediated magnetoreception. *J. R. Soc. Interface* **12**, 20150499 (2015).
- 85. Johnsen, S. & Lohmann, K. J. The physics and neurobiology of magnetoreception. *Nat. Rev. Neurosci.* **6**, 703–712 (2005).
- 86. Wiltschko, W., Munro, U., Wiltschko, R. & Kirschvink, J. L. Magnetite-based magnetoreception in birds: The effect of a biasing field and a pulse on migratory behavior. *J. Exp. Biol.* **205**, 3031–3037 (2002).
- 87. Crain, C. M., Kroeker, K. & Halpern, B. S. Interactive and cumulative effects of multiple human stressors in marine systems. *Ecol. Lett.* **11**, 1304–1315 (2008).
- 88. Gunderson, A. R., Armstrong, E. J. & Stillman, J. H. Multiple stressors in a changing world: The need for an improved perspective on physiological responses to the



dynamic marine environment. Ann. Rev. Mar. Sci. 8, 357–378 (2016).

- 89. Przeslawski, R., Byrne, M. & Mellin, C. A review and meta-analysis of the effects of multiple abiotic stressors on marine embryos and larvae. *Glob. Chang. Biol.* **21**, 2122–2140 (2015).
- 90. Todgham, A. E. & Stillman, J. H. Physiological responses to shifts in multiple environmental stressors: Relevance in a changing world. *Integr. Comp. Biol.* **53**, 539–544 (2013).
- 91. Folt, C. L., Chen, C. Y., Moore, M. V. & Burnaford, J. Synergism and antagonism among multiple stressors. *Limnol. Oceanogr.* **44**, 864–877 (1999).
- 92. Marine Management Organisation. UK Sea Fisheries Statistics 2018. (2019).
- Bolger, E., Diele, K. & Briers, R. Noise in the North Sea: How man-made underwater sound playbacks impact Norway lobster development. in *53rd European Marine Biology Symposium* (eds. Mees, J. & Seys, J.) 34 (Vlaams Instituut voor de Zee -Flanders Marine Institute (VLIZ), 2018).
- 94. Wale, M. A. The effects of anthropogenic noise playbacks on marine invertebrates. (Edinburgh Napier University, 2017).
- 95. Barrento, S., Marques, A., Vaz-Pires, P. & Nunes, M. L. Live shipment of immersed crabs *Cancer pagurus* from England to Portugal and recovery in stocking tanks: stress parameter characterization. *ICES J. Mar. Sci.* **67**, 435–443 (2010).
- Durand, F., Devillers, N., Lallier, F. H. & Regnault, M. Nitrogen excretion and changes in blood components during emersion of the subtidal spider crab *Maia squinado* (L.). *Comp. Biochem. Physiol. - A Mol. Integr. Physiol.* 127, 259–271 (2000).
- Scott, K., Harsanyi, P. & Lyndon, A. R. Baseline measurements of physiological and behavioural stress markers in the commercially important decapod *Cancer pagurus* (L.). *J. Exp. Mar. Bio. Ecol.* 507, 1–7 (2018).
- Reiter, R. J. Static and extremely low frequency electromagnetic field exposure: reported effects on the circadian production of melatonin. *J. Cell. Biochem.* **51**, 394– 403 (1993).
- 99. Schneider, T., Thalau, H. P. & Semm, P. Effects of light or different earth- strength magnetic fields on the nocturnal melatonin concentration in a migratory bird. *Neurosci. Lett.* **168**, 73–75 (1994).
- 100. Levine, R. L., Dooley, J. K. & Bluni, T. D. Magnetic field effects on spatial discrimination



and melatonin levels in mice. Physiol. Behav. 58, 535–537 (1995).

- 101. Wood, A. W., Sait, M. L., Armstrong, S. M. & Martin, M. J. Effects of 50 Hz magnetic fields on human physiology: plasma melatonin levels. in *Proceedings of the 2nd International Conference on IEEE* 161–162 (1998).
- Tilden, A., McGann, L., Schwartz, J., Bowe, A. & Salazar, C. Effect of melatonin on hemolymph glucose and lactate levels in the fiddler crab *Uca pugilator*. *J. Exp. Zool.* 290, 379–383 (2001).
- Love, M. S., Nishimoto, M. M., Clark, S., McCrea, M. & Bull, A. S. Assessing potential impacts of energized submarine power cables on crab harvests. *Cont. Shelf Res.* 151, 23–29 (2017).
- 104. Love, M. S., Nishimoto, M. M., Clark, S. & Bull, A. S. Identical response of caged rock crabs (genera *Metacarcinus* and *Cancer*) to energized and unenergized undersea power cables in Southern California, USA. *Bull. South. Calif. Acad. Sci.* **114**, 33–41 (2015).
- 105. Taormina, B. *et al.* Impact of magnetic fields generated by AC/DC submarine power cables on the behavior of juvenile European lobster (*Homarus gammarus*). *Aquat. Toxicol.* **220**, 105401 (2020).
- 106. Scott, K. Understanding the biology of two commercially important crustaceans in relation to fisheries and anthropogenic impacts. (Heriot-Watt University, 2019).
- 107. Ueno, S., Lövsund, P. & Öberg, P. Å. Effect of time-varying magnetic fields on the action potential in lobster giant axon. *Med. Biol. Eng. Comput.* **24**, 521–526 (1986).
- Hutchison, Z. et al. Electromagnetic Field (EMF) impacts on elasmobranch (shark, rays, and skates) and American lobster movement and migration from direct current cables. (2018). doi:10.13140/RG.2.2.10830.97602
- 109. Bochert, R. & Zettler, M. L. Long-term exposure of several marine benthic animals to static magnetic fields. *Bioelectromagnetics* **25**, 498–502 (2004).
- Langhamer, O. & Wilhelmsson, D. Colonisation of fish and crabs of wave energy foundations and the effects of manufactured holes - A field experiment. *Mar. Environ. Res.* 68, 151–157 (2009).
- 111. Kravitz, E. A. Serotonin and aggression: Insights gained from a lobster model system and speculations on the role of amine neurons in a complex behavior. *J. Comp. Physiol. A Sensory, Neural, Behav. Physiol.* **186**, 221–238 (2000).



- 112. Atema, J. & Cobb, J. S. Social behavior. in *The biology and management of lobsters* 409–450 (1980).
- 113. Scrivener, J. C. Agonistic behaviour of the American lobster, Homarus americanus. (University of Victoria, 1971).
- 114. Nedwell, J. & Howell, D. A review of offshore windfarm related underwater noise sources. Report No. 544 R 0308 (2004).
- 115. Willsteed, E., Gill, A. B., Birchenough, S. N. R. & Jude, S. Assessing the cumulative environmental effects of marine renewable energy developments: Establishing common ground. *Sci. Total Environ.* **577**, 19–32 (2017).
- 116. Boehlert, G. W. & Gill, A. B. Environmental and ecological effects of ocean renewable energy development: A current synthesis. *Oceanography* **23**, 68–81 (2010).
- Shi, W. *et al.* Anthropogenic noise aggravates the toxicity of cadmium on some physiological characteristics of the blood clam *Tegillarca granosa*. *Front. Physiol.* 10, 377 (2019).
- 118. Charifi, M. *et al.* Noise pollution limits metal bioaccumulation and growth rate in a filter feeder, the Pacific oyster *Magallana gigas*. *PLoS One* **13**, e0194174 (2018).
- Dolédec, S. & Statzner, B. Invertebrate traits for the biomonitoring of large European rivers: An assessment of specific types of human impact. *Freshw. Biol.* 53, 617–634 (2008).
- 120. Stenton, C. A., Briers, R., Dodd, J. A., Hartl, M. G. J. & Diele, K. Effects of pile-driving noise and cadmium co-exposure on the early-life-stage development of the Norway lobster, *Nephrops norvegicus*. in *The Effects of Noise on Aquatic Life* 186 (2019).
- McCormick, M. I., Watson, S. A., Simpson, S. D. & Allan, B. J. M. Effect of elevated CO2 and small boat noise on the kinematics of predator Prey interactions. *Proc. R. Soc. B Biol. Sci.* 285, (2018).
- Poulton, D. A., Porteus, C. S. & Simpson, S. D. Combined impacts of elevated CO2 and anthropogenic noise on European sea bass (*Dicentrarchus labrax*). *ICES J. Mar. Sci.* 74, 1230–1236 (2017).
- 123. Armstrong-Smith, E. F. Damselfish in Distress: an exploration of context-dependent stress responses of coral reef fish exposed to anthropogenic noise. (University of Exeter, 2016).
- 124. Boudreu, M., Courtenay, S. C. & Lee, K. Potential Impacts of Seismic Energy on Snow



Crab: An Update to the September 2004 Peer Review. Environmental Studies Research Funds Report No. 178 (2009).

- 125. Thomsen, F., Luedemann, K., Piper, W., Judd, A. & Kafemann, R. *Potential effects of offshore wind farm noise on fish. Report on behalf of COWRIE Ltd* (2006). doi:10.1080/09524622.2008.9753825
- Spaling, H. & Smit, B. Cumulative environmental change: Conceptual frameworks, evaluation approaches, and institutional perspectives. *Environ. Manage.* 17, 587–600 (1993).
- 127. Linton, T. L., Landry, A.M., J., Buckner, J.E., J. & Berry, R. L. Effects upon selected marine organisms of explosives used for sound production in geophysical exploration. *Texas J. Sci.* **37**, 341–353 (1985).
- 128. Keevin, T. M. & Hempen, G. L. *The environmental effects of underwater explosions with methods to mitigate impacts*. (1997).
- 129. Wilber, D. H. & Clarke, D. G. Biological effects of suspended sediments: A review of suspended sediment impacts on fish and shellfish with relation to dredging activities in estuaries. *North Am. J. Fish. Manag.* **21**, 855–875 (2001).
- Berge, J. A. & Brevik, E. M. Uptake of metals and persistent organochlorines in crabs (*Cancer pagurus*) and flounder (*Platichthys flesus*) from contaminated sediments: Mesocosm and field experiments. *Mar. Pollut. Bull.* 33, 46–55 (1996).
- 131. Weis, J. S., Cristini, A. & Ranga Rao, K. Effects of pollutants on molting and regeneration in crustacea. *Integr. Comp. Biol.* **32**, 495–500 (1992).
- 132. Morton, J. W. Ecological effects of dredging and dredge spoil disposal: a literature review. Technical Paper 94 (1977).
- 133. OSPAR. Guidelines on Best Environmental Practice (BEP) in cable laying and operation. OSPAR 12/22/1, Annex 14. (2012).
- 134. Royal Haskoning & BOMEL Ltd. *Review of cabling techniques and environmental effects applicable to the offshore wind farm industry.* (2008).
- 135. Lindeboom, H. J. *et al.* Short-term ecological effects of an offshore wind farm in the Dutch coastal zone; a compilation. *Environ. Res. Lett.* **6**, 13 (2011).
- 136. Wilson, J. C. & Elliott, M. The habitat-creation potential of offshore wind farms. *Wind Energy* **12**, 203–212 (2009).
- 137. Landers Jr, D. F., Keser, M. & Saila, S. B. Changes in female lobster (Homarus



americanus) size at maturity and implications for the lobster resource in Long Island Sound, Connecticut. *Mar. Freshw. Res.* **52**, 1283–1290 (2001).

- 138. Bouma, S. & Lengkeek, W. Benthic communities on hard substrates of the Offshore Wind Farm Egmond an Zee (OWEZ)-Including results of samples collected in scour holes. (2012).
- 139. Bouma, S. & Lengkeek, W. Development of underwater flora and fauna communities on hard substrates of the offshore wind farm Egmond aan Zee (OWEZ). (2009).
- 140. Leonhard, S. B. & Pedersen, J. Benthic Communities at Horns Rev Before, During and After Construction of Horns Rev Offshore Wind Fram. Final Report. Annual Report 2005. (2006).
- 141. Degraer, S., Brabant, R. & Rumes, B. *Offshore wind farms in the Belgian part of the North Sea: Early environmental impact assessment and spatio-temporal.* (2010).
- 142. BSH & BMU. Ecological research at the offshore windfarm Alpha Ventus Challenges, results and perspectives. (2014).
- 143. Krone, R., Gutow, L., Brey, T., Dannheim, J. & Schröder, A. Mobile demersal megafauna at artificial structures in the German Bight Likely effects of offshore wind farm development. *Estuar. Coast. Shelf Sci.* **125**, 1–9 (2013).
- 144. Krone, R. *et al.* Mobile demersal megafauna at common offshore wind turbine foundations in the German Bight (North Sea) two years after deployment increased production rate of Cancer pagurus. *Mar. Environ. Res.* **123**, 53–61 (2017).
- 145. Daan, R., Mulder, M. & Bergman, M. Impact of windfarm OWEZ on the local macrobenthos community. (2009).
- 146. Punt, M. J., Groeneveld, R. A., van Ierland, E. C. & Stel, J. H. Spatial planning of offshore wind farms: A windfall to marine environmental protection? *Ecol. Econ.* **69**, 93–103 (2009).
- 147. Langhamer, O., Holand, H. & Rosenqvist, G. Effects of an Offshore Wind Farm (OWF) on the common shore crab carcinus maenas: Tagging pilot experiments in the Lillgrund Offshore Wind Farm (Sweden). *PLoS One* **11**, 1–17 (2016).
- 148. Goñi, R., Hilborn, R., Díaz, D., Mallol, S. & Adlerstein, S. Net contribution of spillover from a marine reserve to fishery catches. *Mar. Ecol. Prog. Ser.* **400**, 233–243 (2010).
- 149. Hoskin, M. G., Coleman, R. A., von Carlshausen, E. & Davis, C. M. Variable population responses by large decapod crustaceans to the establishment of a temperate marine



no-take zone. Can. J. Fish. Aquat. Sci. 68, 185–200 (2011).

- 150. Fong, C. R., Bittick, S. J. & Fong, P. Simultaneous synergist, antagonistic and additive interactions between multiple local stressors all degrade algal turf communities on coral reefs. *J. Ecol.* **106**, 1390–1400 (2018).
- 151. Tidau, S. & Briffa, M. Review on behavioral impacts of aquatic noise on crustaceans. *Proc. Meet. Acoust.* **27**, 010028 (2016).
- 152. Moriyasu, M. *et al.* Effects of seismic and marine noise on invertebrates: A literature Review. *DFO Can. Sci. Advis. Sec. Res. Doc.* **2004/126**, 50 (2004).
- 153. Normandeau Associates Inc. Effects of noise on fish, fisheries, and invertebrates in the U.S. Atlantic and Arctic from energy industry sound-generating activities. A Workshop Report or the U.S. Dept. of the Interior, Bureau of Ocean Energy Management. Contract # M11PC00031 (2012).
- 154. Kight, C. R. & Swaddle, J. P. How and why environmental noise impacts animals: An integrative, mechanistic review. *Ecol. Lett.* **14**, 1052–1061 (2011).
- 155. Slabbekoorn, H. Aiming for progress in understanding underwater noise impact on fish: Complementary need for indoor and outdoor studies. in *The Effects of Noise on Aquatic Life II* (eds. Popper, A. N. & Hawkins, A.) 1057–1065 (Springer New York, 2016).
- 156. Faulkner, R. C., Farcas, A. & Merchant, N. D. Guiding principles for assessing the impact of underwater noise. *J. Appl. Ecol.* **55**, 2531–2536 (2018).
- 157. Hawkins, A. D., Pembroke, A. E. & Popper, A. N. Information gaps in understanding the effects of noise on fishes and invertebrates. *Rev. Fish Biol. Fish.* **25**, 39–64 (2014).
- Nedelec, S. L., Campbell, J., Radford, A. N., Simpson, S. D. & Merchant, N. D. Particle motion: the missing link in underwater acoustic ecology. *Methods Ecol. Evol.* 7, 836– 842 (2016).
- 159. Côté, I. M., Darling, E. S. & Brown, C. J. Interactions among ecosystem stressors and their importance in conservation. *Proc. R. Soc. B Biol. Sci.* **283**, 20152592 (2016).
- 160. Brown, C. J., Saunders, M. I., Possingham, H. P. & Richardson, A. J. Managing for interactions between local and global stressors of ecosystems. *PLoS One* **8**, (2013).
- Williams, R. *et al.* Impacts of anthropogenic noise on marine life: Publication patterns, new discoveries, and future directions in research and management. *Ocean Coast. Manag.* **115**, 17–24 (2015).



- 162. Radford, A. N. *et al.* Beyond a simple effect: variable and changing responses to anthropogenic noise. in *The Effects of Noise on Aquatic Life II* (eds. Popper, A. N. & Hawkins, A.) 273–279 (Springer Science+Business Media, 2016). doi:10.1007/978-1-4939-2981-8
- 163. Peng, C., Zhao, X. & Liu, G. Noise in the sea and its impacts on marine organisms. *Int. J. Environ. Res. Public Health* **12**, 12304–12323 (2015).
- 164. Hooper, T. & Austen, M. The co-location of offshore windfarms and decapod fisheries in the UK: Constraints and opportunities. *Mar. Policy* **43**, 295–300 (2014).
- 165. Austin, Z. & White, P. C. L. Using the Ecosystem Approach to manage multiple stressors in marine environments. in *Stressors in the Marine Environment: Physiological and ecological responses; societal implications* (eds. Solan, M. & Whiteley, N. M.) 313–328 (Oxford University Press, 2016). doi:10.1093/acprof:oso/9780198718826.003.0018
- 166. Griffen, B. D., Belgrad, B. A., Cannizzo, Z. J., Knotts, E. R. & Hancock, E. R. Rethinking our approach to multiple stressor studies in marine environments. *Mar. Ecol. Prog. Ser.* **543**, 273–281 (2016).
- 167. Vinebrooke, R. D. *et al.* Impacts of multiple stressors on biodiversity and ecosystem functioning: the role of species co-tolerance. *Oikos* **104**, 451–457 (2004).
- Miller, J. H., Potty, G. R. & Kim, H.-K. Pile-driving pressure and particle velocity at the seabed: quantifying effects on crustaceans and groundfish. in *The Effects of Noise on Aquatic Life II* (eds. Popper, A. N. & Hawkins, A.) 719–728 (Springer, 2016). doi:10.1007/978-1-4939-2981-8
- 169. OSPAR. Overview of the impacts of anthropogenic underwater sound in the marine environment. (2009).
- 170. National Research Council. *Marine Mammal Populations and Ocean Noise: Determining When Noise Causes Biologically Significant Effects*. (The National Academies Press, 2005). doi:10.17226/11147
- 171. Crotty, S. M., Angelini, C. & Bertness, M. D. Multiple stressors and the potential for synergistic loss of New England salt marshes. *PLoS One* **12**, e0183058 (2017).
- 172. Harley, C. D. G. & Rogers-Bennett, L. The potential synergistic effects of climate change and fishing pressure on exploited invertebrates on rocky intertidal shores. *Calif. Coop. Ocean. Fish. Investig. Reports* **45**, 98–110 (2004).
- 173. Strain, E. M. A., Van Belzen, J., Van Dalen, J., Bouma, T. J. & Airoldi, L. Management of



local stressors can improve the resilience of marine canopy algae to global stressors. *PLoS One* **10**, 1–15 (2015).

- 174. Falkenberg, L. J., Connell, S. D. & Russell, B. D. Disrupting the effects of synergies between stressors: Improved water quality dampens the effects of future CO2 on a marine habitat. *J. Appl. Ecol.* **50**, 51–58 (2013).
- 175. Agnalt, A.-L., Kristiansen, T. S. & Jørstad, K. E. Growth, reproductive cycle, and movement of berried European lobsters (Homarus gammarus) in a local stock off southwestern Norway. *ICES J. Mar. Sci.* **64**, 288–297 (2007).
- 176. Normandeau Associates Inc, Exponent Inc, Tricas, T. & Gill, A. *Effects of EMFs from undersea power cables on elasmobranchs and other marine species*. (2011).
- 177. Nehls, G., Betke, K., Eckelmann, S. & Ros, M. Assessment and costs of potential engineering solutions for the mitigation of the impacts of underwater noise arising from the construction of offshore windfarms. Report commissioned by COWRIE Ltd (2007).
- Kunc, H. P., McLaughlin, K. E. & Schmidt, R. Aquatic noise pollution: Implications for individuals, populations, and ecosystems. *Proc. R. Soc. B Biol. Sci.* 283, 20160839 (2016).
- 179. Weilgart, L. S. The impact of ocean noise pollution on fish and invertebrate. Report for OceanCare (2018).
- 180. Merchant, N. D. Underwater noise abatement: Economic factors and policy options. *Environ. Sci. Policy* **92**, 116–123 (2019).
- 181. Todd, V., Todd, I., Gardiner, J. & Morrin, E. PAM Theory. in *Marine Mammal Observer* & *Passive Acoustic Monitoring Handbook* 139–157 (Pelagic Publishing, 2015).
- 182. Hildebrand, J. Sources of anthropogenic sound in the marine environment. Report to the policy on sound and marine mammals: an international workshop (2004). doi:10.1016/j.marpolbul.2004.11.041
- Bailey, H. *et al.* Assessing underwater noise levels during pile-driving at an offshore windfarm and its potential effects on marine mammals. *Mar. Pollut. Bull.* 60, 888–897 (2010).
- Greene, C. R. J. & Moore, S. E. Man-made noise. in *Marine Mammals and Noise* (eds. Richardson, W. J., Greene, C. R. J., Malme, C. I. & Thompson, D. H.) 101–158 (Academic Press, 1995).



- 185. Goodall, C., Chapman, C. & Douglas, N. The acoustic response threshold of the Norway lobster, *Nephrops norvegicus* (L.) in a free sound field. *Front. Crustac. Neurobiol.* 106–113 (1990). doi:10.1007/978-3-0348-5689-8_11
- 186. Horch, K. An organ for hearing and vibration sense in the ghost crab Ocypode. *Z. Vgl. Physiol.* **73**, 1–21 (1971).
- 187. Radford, C. A., Tay, K. & Goeritz, M. L. Hearing in the paddle crab, *Ovalipes catharus*. in *Proceedings of Meetings on Acoustics* **27**, (2016).
- 188. Lovell, J. M., Findlay, M. M., Moate, R. M. & Yan, H. Y. The hearing abilities of the prawn *Palaemon serratus*. *Comp. Biochem. Physiol. A Mol. Integr. Physiol.* **140**, 89–100 (2005).
- 189. Hughes, A. R., Mann, D. A. & Kimbro, D. L. Predatory fish sounds can alter crab foraging behaviour and influence bivalve abundance. *Proc. R. Soc. B Biol. Sci.* 281, 20140715 (2014).
- 190. Salmon, M. Signal characteristics and acoustic detection by the fiddler crabs, *Uca rapax* and *Uca pugilator*. *Physiol*. *Zool*. **44**, 210–224 (1971).
- 191. Roberts, L. & Elliott, M. Good or bad vibrations? Impacts of anthropogenic vibration on the marine epibenthos. *Science of the Total Environment* **595**, (2017).
- 192. Öhman, M. C., Sigray, P. & Westerberg, H. Offshore windmills and the effects of electromagnetic fields on fish. *Ambio A J. Hum. Environ.* **36**, 630–633 (2007).
- 193. Normandeau, Exponent, Tricas, T. & Gill, A. *Effects of EMFs from undersea power cables on elasmobranchs and other marine species.* **6**, (2011).
- 194. Thomsen, F. et al. MaRVEN-Environmental impacts of noise, vibrations and electromagnetic emissions from marine renewable energy-Final study report. (2015).
- 195. CMAS. A baseline assessment of electromagnetic fields generated by offshore windfarm cables. COWRIE Report EMF 01-2002. (2003).
- Bochert, R. & Zettler, M. L. Effect of electromagnetic fields on marine organisms. Offshore Wind Energy Res. Environ. Impacts 223–234 (2006). doi:10.1007/978-3-540-34677-7_14
- 197. Formicki, K., Sadowski, M., Tański, A., Korzelecka-Orkisz, A. & Winnicki, A. Behaviour of trout (*Salmo trutta* L.) larvae and fry in a constant magnetic field. *J. Appl. Ichthyol.* 20, 290–294 (2004).
- 198. Environmental Statement. Technical Appendix 4.3 D Electromagnetic Fields



Modelling. [online]. *Telford, Stevenson and MacColl Offshore Wind Farms and Transmission Infrastructure* Respol, pp. 1–3 (2019). Available at: http://marine.gov.scot/datafiles/lot/morl/Environmental_statement/Volumes 8 to%0A 11 Technical Appendices/Volume 10 Part 1 Biolo gical Environment Technical Appendices/Appendix 4.3 D Electromagnetic Fields Modelling.pdf%0A. (Accessed: 24th June 2019)

- 199. Gill, A. B. & Bartlett, M. D. Literature review on the potential effects of electromagnetic fields and subsea noise from marine renewable energy developments on Atlantic salmon, sea trout and European eel. Scottish Natural Heritage Commissioned Report. (2011).
- 200. Fey, D. P. *et al.* Otolith fluctuating asymmetry in larval trout, Oncorhynchus mykiss Walbaum, as an indication of organism bilateral instability affected by static and alternating magnetic fields. *Sci. Total Environ.* **707**, 135489 (2020).
- 201. Darling, E. S. & Côté, I. M. Quantifying the evidence for ecological synergies. *Ecol. Lett.* 11, 1278–1286 (2008).
- 202. Soluk, D. A. & Collins, N. C. Synergistic interactions between fish and stoneflies: Facilitation and interference among stream predators. *Oikos* **52**, 94–100 (1988).
- Schäfer, R. B. & Piggott, J. J. Advancing understanding and prediction in multiple stressor research through a mechanistic basis for null models. *Glob. Chang. Biol.* 24, 1817–1826 (2018).
- 204. Piggott, J. J., Townsend, C. R. & Matthaei, C. D. Reconceptualizing synergism and antagonism among multiple stressors. *Ecol. Evol.* **5**, 1538–1547 (2015).
- Bruland, K. W., Donat, J. R. & Hutchins, D. A. Interactive influences of bioactive trace metals on biological production in oceanic waters. *Limnol. Oceanogr.* 36, 1555–1577 (1991).
- Jackson, M. C., Loewen, C. J. G., Vinebrooke, R. D. & Chimimba, C. T. Net effects of multiple stressors in freshwater ecosystems: A meta-analysis. *Glob. Chang. Biol.* 22, 180–189 (2016).
- 207. Paine, R. T., Tegner, M. J. & Johnson, E. a. Compound perturbations yield ecological surprises. *Ecosystems* **1**, 535–545 (1998).
- Cheng, B. S. *et al.* Testing local and global stressor impacts on a coastal foundation species using an ecologically realistic framework. *Glob. Chang. Biol.* 21, 2488–2499 (2015).



- 209. Coors, A. & De Meester, L. Synergistic, antagonistic and additive effects of multiple stressors: Predation threat, parasitism and pesticide exposure in Daphnia magna. *J. Appl. Ecol.* **45**, 1820–1828 (2008).
- 210. Billick, I. & Case, T. J. Higher order interactions in ecological communities: What are they and how can they be detected? *Ecology* **75**, 1529–1543 (1994).
- Harvey, B. P., Gwynn-Jones, D. & Moore, P. J. Meta-analysis reveals complex marine biological responses to the interactive effects of ocean acidification and warming. *Ecol. Evol.* 3, 1016–1030 (2013).
- 212. Didham, R. K., Tylianakis, J. M., Gemmell, N. J., Rand, T. A. & Ewers, R. M. Interactive effects of habitat modification and species invasion on native species decline. *Trends Ecol. Evol.* **22**, 489–496 (2007).
- 213. Ban, S. S., Graham, N. A. J. & Connolly, S. R. Evidence for multiple stressor interactions and effects on coral reefs. *Glob. Chang. Biol.* **20**, 681–697 (2014).



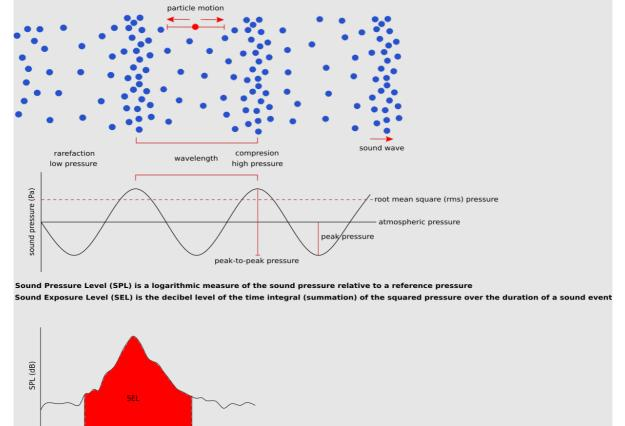
Appendix 1 – Further background material

A1.1 Noise

Sound is produced as a wave, which has many characteristics that may have different effects on animals. For example, some animals may be sensitive to the frequency of a sound (i.e. its pitch), whereas others may be more sensitive to pressure levels (i.e. loudness), rise time (i.e. how quickly the sound reaches its maximum pressure), or the particle motion component of the sound wave⁷⁰. Particle motion, in which water particles move or oscillate around a sound wave, can be detected by some animals via the physical movement of the particles⁷⁴. As particles move areas of low and high pressure are created (Figure A1). Sound Pressure Level (SPL) is a measure of sound which defines the change in pressure associated with a sound wave, and can be a causative factor of physical acoustic trauma⁷². Particle motion is proportionally higher than SPLs at the source of a sound (called the "near field" or source level), but with increasing distance from the source (called the "far field"), the particle motion becomes equal with the sound pressure⁷³. Examples of anthropogenic noise source levels are shown in Table A1. Another characteristic includes, Sound Exposure Level (SEL), which refers to the energy given out by an acoustic source and takes into account both the received level and the duration of the noise exposure^{70,181}. SEL can be useful when relating sound exposures of different durations.

Vibrations, on the other hand, are formed by activities involving direct contact with the seabed, such as pile driving for windfarm construction.





When a sound wave travels through a medium individual particles are displaced to create areas of low and high pressure

Figure A8. Simplified illustration of particle motion and sound pressure measurements.



Table A1. Overview of the acoustic properties of some anthropogenic sounds (modified from OSPAR report 2009¹⁶⁹). p-to-p = peak-to-peak, rms = Root Mean Square, *Nominal source, **Higher source levels from drill ships use of bow thrusters, ***Projection based on literature data levels back-calculated at 1 m

| Sound source | Source level (dB re 1 μPa- m)* | Frequency (Hz) | Major amplitude (Hz) | Duration (ms) | References |
|---|--------------------------------------|----------------------------|----------------------------|------------------|---|
| | | Offshore | e construction | n | |
| TNT (1-100 lbs) | 272–287 peak | 10–1,000 | 6 - 21 | ~1–10 | Hildebrand 2004 ¹⁸² , OSPAR 2009 ¹⁶⁹ |
| Pile driving | 215->250 | 100- >20,000 | 100 – 500 | 10–100 | Bailey et al. 2010 ¹⁸³ , Nedwell & Howell 2004 ¹¹⁴ , OSPAR 2009 ¹⁶⁹ , Thomsen et al. 2006 ¹²⁵ |
| | | Offshore in | dustrial activ | ities | |
| Oil & gas production activities | 195 | | 40–100 | | Hildebrand 2004 ¹⁸² |
| Dredging | 168–186 rms 150–185 | 20->20,000 | 100 – 500 | continuous | Greene & Moore 1995 ¹⁸⁴ , Nedwell & Howell 2004 ¹¹⁴ , OSPAR 2009 ¹⁶⁹ |
| Drilling | 145–190 rms** | 10–10,000 | < 100 | continuous | Greene & Moore 1995 ¹⁸⁴ , OSPAR 2009 ¹⁶⁹ |
| Tidal and wave energy devices*** | 165–175 rms*** | 10–50,000 | - | continuous | OSPAR 2009 ¹⁶⁹ |
| Wind turbine | 123–153 | 16–1,250 (up to 20,000) | 30–200 | continuous | Nedwell & Howell 2004 ¹¹⁴ , OSPAR 2009 ¹⁶⁹ , Thomsen et al. 2006 ¹²⁵ |
| | | SI | nipping | | |
| Small boats and ships | 130–170 | 20-> 10,000 | > 1,000 | continuous | Greene & Moore 1995 ¹⁸⁴ , Hildebrand 2004 ¹⁸² , Nedwell & Howell 2004 ¹¹⁴ , OSPAR 2009 ¹⁶⁹ |
| Large vessels | 180–190 rms 198 | 5–500 (up to > 30,000) | > 200 | continuous | Hildebrand 2004 ¹⁸² , OSPAR 2009 ¹⁶⁹ |
| | | Mili | tary sonar | | |
| Military sonar low frequency | 215–235 peak | 100–500 (< 1,000) | - | 600–1,000 | Hildebrand 2004 ¹⁸² , OSPAR 2009 ¹⁶⁹ |
| Military sonar mid frequency | 223–235 peak | 1,000– 20,000 | 3,500 | 500–2,000 | Hildebrand 2004 ¹⁸² , OSPAR 2009 ¹⁶⁹ |
| | | Oil & gas | seismic surve | eys | |
| Airgun array | > 250 | 5–300 (up to 100,000) | 10–120 | 30–60 | Greene & Moore 1995 ¹⁸⁴ , Hildebrand 2004 ¹⁸² |
| Other sonars and geophysical surveys | | | | | |
| Sub-bottom profiler | 200–230 rms | 400–30,000 | | 0.1–160 | Greene & Moore 1995 ¹⁸⁴ |
| Side scan | 220–230 rms | 50,000– 500,000 | | 0.01–0.1 | Greene & Moore 1995 ¹⁸⁴ |
| Multibeam (echosounder hull- mounted) | 235 | 12,000 peak | | 20 | Hildebrand 2004 ¹⁸² |



| Echosounders | 235 peak | variable | variable 1,500– 36,000 | 5–10 | Hildebrand 2004 ¹⁸² , OSPAR 2009 ¹⁶⁹ |
|--|-------------|-------------------|------------------------------|---------------------|---|
| Research sonar | 195 | 75–250 peak | | 120 s–20 minutes | Hildebrand 2004 ¹⁸² |
| Navigation (transponder) | 180–200 rms | 7,000– 60,000 | | 3-40 | Greene & Moore 1995 ¹⁸⁴ |
| Depth sounder | > 180 rms | > 12,000 | | | Greene & Moore 1995 ¹⁸⁴ |
| | Other | | | | |
| Acoustic deterrent / harassment devices | 130–200 | 5,000– 160,000 | 5,000– 30,000 | 2–2,000 | Hildebrand 2004 ¹⁸² , OSPAR 2009 ¹⁶⁹ |

The distance in which a sound wave propagates through water is influenced by various conditions, which means that the distance travelled, and the levels detected by organisms, differs on a site-by-site basis. For example, factors such as substrate type, temperature, and salinity (and associated changes in water density) can cause sound waves to travel different distances due to absorption, reflection, or refraction of the sound waves^{66,74,181}. In addition, the manner in which an anthropogenic activity itself is carried out can dictate the noise levels produced, such as pile driving noise being dependent on the size and material of the pile and hammer, and the type of substrate the pile is being driven into⁶⁷.

In general, high amplitude, low frequency noises are likely the most important source of noise from a pollution perspective, as such noises are able to travel over large distances⁶⁷. Additionally, impulsive noise is considered to be more damaging than continuous noise because it causes a rapid and irregular change in the local soundscape, pressure, and particle movement^{18,67}.

The research into crustacean sensitivities to noise and Vibration are summarised in Table A2 and vibration Table A3, respectively.



Table A2. Summary of reported acoustic sensitivities in marine crustaceans

| Species | Tested frequency range | Summarised results / Comments | Reference | |
|---|------------------------------|---|---------------------------------------|--|
| Norway lobster (Nephrops norvegicus) | 20-300 Hz | Behavioural response between 20- 200 Hz, no response over 200 Hz | Goodall et al. 1990 ¹⁸⁵ | |
| Ghost crab (Ocypode spp.) | 800-3000 Hz | Maximum sensitivity in 1000-2000 Hz | Horch 1971 ¹⁸⁶ | |
| Paddle crab (Ovalipes catharus) | 80-2000 Hz | Higher sensitivity in lower (80, 100 Hz) and higher (2000 Hz) frequencies | Radford et al. 2016 ¹⁸⁷ | |
| Common prawn (Palaemon serratus) | 100-3000 Hz | Sensitivity declining from 100 Hz | Lovell et al. 2005 ¹⁸⁸ | |
| Mud crab (Panopeus spp.) | 75-1600 Hz | Maximum sensitivity at 75 Hz and decreasing | Hughes et al. 2014 ¹⁸⁹ | |
| Sand fiddler crab (Uca pugilator) | 30-5000 Hz | Higher sensitivity at 30-60, 600 and 1.5 Hz | Salmon 1971 ¹⁹⁰ | |
| Audflat fiddler crab (Uca 30.5000 Hz apax) | | Higher sensitivity at 30, 480-1500, 5000 Hz | Salmon 1971 ¹⁹⁰ | |

Table A3. Overview of some thresholds of sensitivity to vibration in crustacean species. Modified from two existing papers^{31,191}.

| Species (common and scientific names) | Sensitivity threshold (ms ⁻²) | Frequency (Hz) |
|---|---|----------------|
| Shore crab (Carcinus maenas) | 0.0002 | 20; 100-130 |
| Common or brown shrimp (Crangon crangon) | 0.4 | 20-200 |
| common or brown simmp (crangon crangon) | 0.81 | 170 |
| American lobster (Homarus americanus) | 0.0002 | 75 |
| Norway lobster (Nephrops norvegicus) | 0.01-1.4 | 20-300 |
| Horned ghost crab (Ocypode ceratophthalmus) | 0.12 | 400 |
| European hermit crab (Pagurus bernhardus) | 0.11 | 5-410 |
| Mud crab species (Panopeus spp.) | 0.001 | 75-1600 |
| Red-jointed fiddler crab (Uca minax) | 0.0175 | 50 |
| | 0.005 | 20 |
| Sand fiddler crab (Uca pugilator) | 0.067 | 400 |
| | 0.04 | 30 |
| Mudflat fiddler crab (Uca rapax) | 0.06 | 60 |



A1.2 EMF

EMFs, consisting of an electric field (E-field) and magnetic field (B-field), are generated by a current flowing through a cable with the resultant field strength subject to many factors including^{75,192}:

- Voltage
- Distance between conductors
- Cable type
- Current type
- Insulation/armouring type

Currently there is no industry standard insulation that can successfully shield both E-field and B-field emissions⁵¹. Where there is B-field leakage within standard cable configurations, an induced EMF (iEMF)⁵¹ results. These could potentially cover large areas of the seabed around MRED deployment boundaries, depending on the scale and the number of cables used in a certain area. The resultant iEMF will be affected by saltwater ion movement via underwater currents near cables as well as the current type and strength passing through, which will result in an EMF of variable size and strength that is extremely hard to predict¹⁹³. Normandeau Associates Inc. et al.¹⁹³ reported a great variation of EMF strengths around different structures associated with MREDs, whilst Thomsen et al.¹⁹⁴ reported higher EMF strengths around export cables, which in recent years utilise HVDC cables rather than interdevice cables typically consisting of AC. A review of the literature indicates that the current knowledge on EMF strengths emitted from MREDs is insufficient to allow for an informed assessment¹⁹⁵.

EMF strength is measured in Tesla (T) and subsequent derivations thereof, with 1 T = 1,000 mT = 1 x 10⁶ μ T. EMF strengths reported in the literature vary from 0.14 to 8.02 mT^{59,193,196} with values used in scientific studies ranging from 2.8 to 165 mT^{38,43,59,109,197}. Currents of around 450 to 1,600 Amperes (A) (AC 715A [33 kV cable] – 525 A [220 kV cable])¹⁹⁸ are found in undersea power cables resulting in EMF emissions of 3.2 mT in a perfect wire¹⁹⁶. It has been shown in models that the strength of an EMF diminishes the further it travels from the source cable¹⁹⁸, whereby 220 kV cables produce a 22 μ T magnetic field at source that falls to 2 μ T 5 m away from the cable. Similarly, a 33 kV cable produces a 13 μ T field that falls to 0.5/1 μ T 5 m away from the source¹⁹⁸. Bochert and Zettler¹⁹⁶ also highlighted the change in a 1,600 A cable diminishing from 3.2 mT at the cable surface to 0.32 mT and 0.11 mT at 1 m and 4 m, respectively. The unpredictability, and difficulty in assessing the true EMF, particularly the iEMF, around MREDs makes it difficult to determine the potential effects on marine life. EIAs for MREDs are based upon current scientific knowledge which is



significantly lacking regarding the effects of EMF on marine invertebrates. A summary of EMF strengths used or reported in the literature is shown in Table A4.

| Table A4. Underwater cable Electromagnetic Field (EMF) strengths used or reported in the |
|--|
| literature. |

| EMF strength | | | | | Source type and | |
|--------------|--------|-----------|---------|--------------|-----------------|--------------------------------------|
| Modelled | | Measured | | Experimental | | reference |
| AC | DC | AC | DC | AC | DC | |
| | | | | | 2.8 mT | Scientific article |
| - | - | - | - | - | 40 mT | Scott et al. 2018 ³⁸ |
| | | | | | | Scientific article |
| | | | | | | Bochert & Zettler |
| - | 3.2 mT | - | - | - | 3.7 mT | 2006 ¹⁹⁶ |
| | | | | | | Scientific article |
| 18 µT | 275 μΤ | - | - | 165 mT | 36 mT | Cada et al. 2011 ⁵⁹ |
| | 0.4-8 | | | | | Report |
| - | mT | - | - | - | 3 mT | Woodruff et al. 2012 ⁴³ |
| | | | | 0.1-4.2 | | Scientific article |
| - | - | - | - | mT | 0.1-4.2 mT | Formicki et al. 2004 ¹⁹⁷ |
| 0.9-1.5 | | | | | | Report |
| μΤ | - | - | - | - | - | Gill & Bartlett 2011 ¹⁹⁹ |
| | | 46.2-80 | | 46.2-80 | | Scientific article |
| - | - | μΤ | - | μΤ | - | Love et al. 2015 ¹⁰⁴ |
| | | | | | | Scientific article |
| - | - | - | - | 1 mT | 10 mT | Fey et al. 2020 ²⁰⁰ |
| | | 0.005-3.1 | 51.3-72 | | | Report |
| 51-66 μT | - | μΤ | μΤ | - | - | Hutchison et al. 2018 ¹⁰⁸ |

A1.3 Multi-stressors

The broad interaction types mentioned in section 1.4 Multi-stressors, additive, synergistic, and antagonistic, most often fall under the additive effects model for defining and comparing effects of multiple stressors, and involves summing the effects of individual stressors together to give a cumulative outcome. The additive effects model is the multi-stressor model used most commonly in the scientific community^{87,91}. There is; however, some debate around this model choice, and instances of when other models are more appropriate, for example, when mortality is the measured response a multiplicative model should be used^{159,201–203}.



With the additive effects model, an additive effect occurs when the total level of the effects is equal to the sum of the individual effects. With a synergistic effect, the total effect is greater than the sum of individual effects, i.e. greater than the additive effect. An antagonistic effect is less than the sum of individual effects, i.e. less than the additive effect. Piggott et al.²⁰⁴ expanded these terms to include different directional effects (i.e. positive, negative, and neutral) (Table A5).

In the case of mortality an organism cannot die from one stressor if it has already died from a previous stressor. A multiplicative effect model is therefore used to describe competitive interactions where one stressor can be further operated on probabilistically by another stressor, and the maximum effect cannot be greater than 100% (e.g. $A + B - (A \times B)$)^{91,159,202}.

A third model, the simple comparative effects model, is used when the resulting effect of multiple stressors is equal to a single dominant stressor^{91,205}. Jackson et al. ²⁰⁶ thought this model may be an explanation for the widespread antagonistic interactions seen in their meta-analysis of freshwater systems. Results from multiplicative effect models are also less than additive models, and are therefore also at risk at being misclassified as antagonistic interactions¹⁵⁹.

Table A5. Directional interaction classification used by Piggott et al.²⁰⁴ that includes both magnitude and direction of the cumulative effect of multiple stressors. A = antagonistic, S = synergistic.

| Classification | Definition | Example |
|-----------------------|--|----------------------------|
| Additive effect | Sum of individual effects | +1 + 1 = 2 |
| | | -1 + -1 = -2 |
| | | -1 + 1 = 0 |
| Positive antagonistic | Less positive than predicted additively | +1 + 1 = 0 < (+A) < 2 |
| | | $-1 + 1 = -1 \le (+A) < 0$ |
| Negative antagonistic | Less negative than predicted additively | -1 + -1 = -2 < (-A) < 0 |
| | | $-1 + 1 = 1 < (-A) \le 1$ |
| Positive synergistic | More positive than predicted additively | +1 + 1 = (+S) > 2 |
| | | -1 + -1 = (+S) > 0 |
| | | -1 + 1 = (+S) > 1 |
| Negative synergistic | More negative than predicted additively | +1 + 1 = (-S) < 0 |
| | | -1 + -1 = (-S) < -2 |
| | | -1 + 1 = (-S) < -1 |
| Mitigating synergism | Completely opposite to cumulative effect | +1 + 1 = -2 |
| | | -1 + -1 = 2 |



Meta-analyses, which include invertebrates, by Crain et al.⁸⁷ and Przeslawski et al.⁸⁹ revealed that multi-stressor studies in marine systems resulted in all three interaction types, with a significant synergistic overall interaction effect. The synergistic interaction became more negative when looking only at heterotrophs⁸⁷; therefore, it may be more likely that crustaceans exposed to multi-stressors may respond in this way. Przeslawski et al.⁸⁹ found that arthropod embryos/larvae were robust, and showed no overall negative effect from certain abiotic stressor combinations. Crain et al.⁸⁷ highlight the high variance in interaction types and the strong effect all factors have on the interaction type. Furthermore, Gunderson et al.⁸⁸ noted that the high number of synergistic interactions reported in the literature may be due to researchers most commonly exposing organisms to stressors simultaneously and constantly, which may not reflect real world situations.

How multiple stressors interact may also depend on the kind and number of stressors, with a third stressor possibly intensifying the interaction^{87,150}. Other factors include the temporal nature of the stressors (simultaneous vs. consecutive, frequency, duration, etc.) and the intensity of each stressor^{88,201,207,208}. The level of the effect of a stressor may also vary depending on the response variable measured and the chosen endpoint ^{e.g. 209}. The motility of organisms must also be taken into account, as mobile species may move away from a stressor⁸⁸.

With multiple stressors there is also the possibility of higher order interactions, where the stressors themselves interact with each other or species responses may be context dependant, have varying evolutionarily or ecologically derived tolerances, or have varying responses based on their community interactions^{87,167,210}. Stress responses from larvae may also depend on parental history, maternal imprinting and investment, and biotic variables (e.g. food availability)⁸⁹. Even with all these complications, the information gained from multi-stressor studies is valuable for management decisions, and may assist local communities cope with global stressors ^{e.g. 87,150,159,160,173,174,211–213}.



Appendix 2 – Literature review methods

To determine the current state of knowledge of the effects of noise and EMF on crustaceans a comprehensive search of academic databases was conducted using Heriot-Watt University's Discovery database and Google.

Primary sources utilised include:

- Electronic databases and literature Heriot-Watt Discovery grants access to over 48,000 journals and 230 online databases including Web of Science, Scopus, and ScienceDirect.
- Heriot-Watt University Library The library consists of a vast range of teaching resources including books, journals, theses and dissertations, conference proceedings, e-books, and conference papers.
- Environmental Impact Assessments/Environmental Statements from Offshore Wind farms EIAs/ESs available online or on request from developers.

A2.1 Noise searches

The number of results returned for each set of noise related search terms varied and are broken down in the following table (the two numbers in each cell represent the different numbers of papers returned with each additional search term). These numbers are total returns, which is not limited to relevant papers only. There is also some crossover between databases, which is not accounted for here.

| Search term | Web of | Science | Scopus |
|--|---------|-------------|--------|
| | Science | Direct | |
| Marine noise + crustacean/invertebrate | 30/79 | 2,178/3,894 | 40/93 |
| Marine noise pollution + crustacean/invertebrate | 9/16 | 883/1,544 | 11/30 |
| Underwater noise + crustacean/invertebrate | 22/41 | 556/864 | 21/41 |
| Anthropogenic noise + crustacean/invertebrate | 14/55 | 699/1,496 | 16/60 |
| Marine anthropogenic noise + crustacean/invertebrate | 10/32 | 617/1,138 | 12/35 |
| Seismic survey + crustacean/invertebrate | 4/16 | 679/1,290 | 7/14 |
| Air gun + crustacean/invertebrate | 2/11 | 439/783 | 1/7 |
| Pile driving + crustacean/invertebrate | 3/9 | 216/502 | 4/10 |
| Construction noise + crustacean/invertebrate | 2/10 | 857/2,047 | 1/15 |
| Shipping noise + crustacean/invertebrate | 3/16 | 298/532 | 3/9 |
| Boat noise + crustacean/invertebrate | 7/9 | 457/743 | 9/8 |
| Harbour noise + crustacean/invertebrate | 4/10 | 756/1,653 | 2/8 |



| Search term | Web of | Science | Scopus |
|--|---------|-------------|--------|
| | Science | Direct | |
| Motor noise + crustacean/invertebrate | 10/5 | 756/2,169 | 11/20 |
| Sonar noise + crustacean/invertebrate | 3/5 | 250/384 | 4/3 |
| (Tidal) turbine noise + crustacean/invertebrate | 2/4 | 109/213 | 1/4 |
| Wind farm noise + crustacean/invertebrate | 1/4 | 0/1 | 0/2 |
| Marine vibration + crustacean/invertebrate | 11/9 | 1,165/1,641 | 10/19 |
| Marine vibration pollution + crustacean/invertebrate | 1/1 | 329/475 | 1/1 |
| Underwater vibration + crustacean/invertebrate | 1/3 | 260/363 | 0/4 |
| Anthropogenic vibration + crustacean/invertebrate | 3/7 | 187/311 | 0/0 |
| Marine anthropogenic vibration + crustacean/invertebrate | 3/5 | 159/263 | 0/0 |
| Pile driving vibration + crustacean/invertebrate | 1/3 | 67/103 | 2/4 |
| Construction vibration + crustacean/invertebrate | 1/3 | 499/822 | 2/3 |
| (Tidal) turbine vibration + crustacean/invertebrate | 0/0 | 61/101 | 0/0 |
| Wind farm vibration + crustacean/invertebrate | 0/0 | 0/0 | 0/0 |

A total of 34 research papers that looked at the effects of noise and crustaceans were found (Appendix 3), with additional review papers analysing existing research (either on anthropogenic noise as a whole or on small sections of it [e.g. seismic surveying noise specifically], and on invertebrates as a whole or crustaceans only). Regulatory literature for anthropogenic sound (such as EIAs) were assessed and found not to address crustaceans at all. As such, scientific literature was the focus for the noise and vibration section of this report.

A2.2 EMF searches

These numbers are total returns, which is not limited to relevant papers only. There is also some crossover between databases, which is not accounted for here. In total, 21 publications studied the effects of EMF on crustaceans (Appendix 4).

| Search term | Web of Science | ScienceDirect | Scopus |
|---|----------------|---------------|--------|
| MRED | 196 | 177 | 719 |
| EMF | 29,555 | 20,508 | 29,048 |
| Electromagnetic Field renewable energy | 337 | 260 | 7,329 |
| EMF MRED | 3 | 2 | 10 |
| EMF subsea cable | 6 | 4 | 37 |



| EMF wind farm | 12 | 14 | 336 |
|------------------|----------------------------|-----|------------------|
| EMF offshore | 17 | 25 | 467 |
| EMF invertebrate | 7 (1 relevant) | 208 | 12 (1 relevant) |
| EMF crustacean | 2 (1 marine, 1 freshwater) | 97 | 5 |
| EMF crab | 4 (3 relevant) | 164 | 4 (3 relevant) |
| EMF lobster | 2 | 74 | 2 (not relevant, |
| | | | neurology) |
| EMF prawn | 0 | 14 | 0 |

A2.3 Multi-stressor searches

There are no published multi-stressor studies on potential combined effects of noise and EMF exposure on crustaceans.

| Search term | Web of Science | ScienceDirect | Scopus |
|------------------------|--------------------------|--------------------------|--------------------------|
| Multi-stressor noise | 2 (not relevant, | 52,558 | 13 (not relevant) |
| | helicopters or rats) | | |
| Multi-stressor noise | - | 10 (not relevant) | - |
| crustacean | | | |
| Multi-stressor crab | - | 4 (not relevant) | - |
| Multi-stressor lobster | - | 4 (not relevant) | - |
| Multi-stressor prawn | - | 2 (not relevant) | - |
| Multi-stressor EMF or | 0 | 3 (not relevant) | 0 |
| Electromagnetic Field | | | |
| Noise EMF | 1 (not multi-stressor) | 66 | 2 (not multi-stressor or |
| invertebrate | | | neurology) |
| Noise EMF crustacean | 0 | 38 | 0 |
| Noise EMF crab | 2 (not multi-stressor or | 57 | 1 (not relevant) |
| | not relevant) | | |
| Noise EMF lobster | 0 | 36 | 0 |
| Noise EMF prawn | 0 | 6 (not multi-stressor or | 0 |
| | | not relevant) | |

Further multi-stressor resources or searches included:

- Colleagues studying noise multi-stressors on crustaceans
- Searches in cited literature
- Google searches
 - (Multi-stressor) AND (crustacean OR lobster OR crab OR prawn OR invertebrate) AND (noise OR EMF)

Appendix 3 – Anthropogenic noise & crustacean research

A summary of the existing 34 papers on the influence of anthropogenic noise on crustacean species is provided in the following table. UK commercially important species are highlighted in dark grey and species within the same family (i.e. Cancridea, Crangonidae, Nephropidea, or Palinuridae) as UK commercially important species are highlighted in light grey.

| Species | Noise/vibration type(s) and level(s) | Effect(s) of stressor | Parameter(s) measured | Reference |
|--|--|--|--|--|
| Snapping shrimp (Alpheus glaber, Alpheus | Simulated pile driving, bursts of three peak-to-peak (p-p) SPLs: | Change (increase) to natural snapping "chorus" for all species | Snap number and amplitude | Spiga 2016 ¹⁰ |
| Alpheas macrocheles, Athanas nitescens) | High = 152 dB re 1 μPa p-p; Medium = 145 ± 1.06 dB re 1 μPa p-p Low = 137 ± 1.71 dB re 1 μPa p-p | | | |
| Tunneling mud crab (Austrohelice crassa), Hairy- handed crab (Hemigrapsus crenulatus) | Sound emitted from underwater tidal turbine and offshore wind turbine Tidal = 125 or 145 or dB re 1 μPa Wind = 145 dB re 1 μPa Most of the energy was in the frequency band < 1 kHz | Delayed larval development for both species (time to metamorphosis stage) | Median time to metamorphosis | Pine et al. 2012 ⁵ |
| Striped barnacle (Balanus amphitrite) | Use of the Hydro-Sonic Hull tender (a ship anti-fouling device) 3x frequency levels:15, 30, 45 Hz | Possible inhibition of an early stage of development (metamorphosis) and attachment | Counting of attached vs unattached cyprid (earlier stage of development) and metamorphosised juvenile (later stage) barnacles | Branscomb & Rittschof 1984 ¹ |
| Dungeness crab (<i>Cancer magister</i> now accepted as <i>Metacarcinus</i> magister) | Seismic air gun 13.8-litre array of 7 air guns of mixed sizes, at 3 distances (1, 3 and 10m) 1 m: SPL (p-p): 230.9 dB re 1 μPa p-p Rise time: 4.9 msec Maximum cumulative energy density: 250.7 J/m ² Cumulative energy density at time of maximum positive | No effect on larval development or mortality | Immediate mortality, survival to molt to Stage III and Stage IV, time to molt to Stages III and IV | Pearson et al. 1994 ⁴ |

| Species | Noise/vibration type(s) and level(s) | Effect(s) of stressor | Parameter(s) measured | Reference |
|-------------------------|--|--------------------------------|---|----------------------------------|
| | pressure: 82.9 J/m ² | | | |
| | Average intensity during rise time: 17.5 kW/m ² | | | |
| | Maximum intensity during pulse passage: 64.4 kW/m ² | | | |
| | | | | |
| | 3 m: | | | |
| | SPL (p-p): 229.1 dB re 1 µPa p-p | | | |
| | Rise time: 5.7 msec | | | |
| | Maximum cumulative energy density: 172.2 J/m ² | | | |
| | Cumulative energy density at time of maximum positive | | | |
| | pressure: 67.6 J/m ² | | | |
| | Average intensity during rise time: 12.6 kW/m ² | | | |
| | Maximum intensity during pulse passage: 42.9 kW/m ² | | | |
| | 10m: | | | |
| | SPL (p-p): 230.9 dB re 1 μPa p-p | | | |
| | Rise time: 4.9 msec | | | |
| | Maximum cumulative energy density: 250.7 J/m ² | | | |
| | Cumulative energy density at time of maximum positive | | | |
| | pressure: 82.9 J/m ² | | | |
| | Average intensity during rise time: 17.5 kW/m ² | | | |
| | Maximum intensity during pulse passage: 64.4 kW/m ² | | | |
| European green | Broadband artificial "white noise" | C. maenas: Reduced foraging | Accumulation of individuals aggregated | Hubert et al. 2018 ²¹ |
| crab (<i>Carcinus</i> | | behaviour, no effect on | at a food item (cumulative count), | |
| maenas), Brown | SPL: 129.5–142.0 dB re 1 μPa | feeding rate | individuals feeding at given timepoints | |
| shrimp (<i>Crangon</i> | | C. crangon: Increased foraging | (feeding rate) | |
| crangon) | | behaviour, no effect on | | |
| crungonj | | feeding rate | | |

| | Single and repeated exposure ship-noise playback | Size-dependent increase in | Oxygen consumption | Wale et al. 2013 ²⁵ |
|-------------------|--|---------------------------------|--|-------------------------------------|
| | | metabolic rate and potentially | | |
| | 148–155 dB rms re 1 μPa | greater stress in single ship- | | |
| | | noise playback | | |
| Shore crab | Ship noise tracks | Disrupted feeding behaviour, | Time to locate food source | Wale et al. 2013 ²² |
| (Carcinus maenas) | | slower anti-predator | Disruption of feeding once feeding has | |
| | 148–155 dB rms re 1 µPa for ship noise | response, faster righting time | started (i.e. cessation) | |
| | | | Time to retreat to shelter during | |
| | | | simulated predatory attack | |
| | | | Righting time | |
| | Seismic surveys | Stunted egg development | Developmental differences between | Christian et al. 2003 ¹² |
| | | | control eggs and eggs exposed to air | |
| | Single array 40-in ³ (0.65 I): peak broadband sound levels | No significant effect on: catch | guns | |
| | 201–227 dB re 1 μPa, energy densities of 183–187 dB re 1 | rate, immediate or delayed | | |
| | μPa ² /Hz, frequency range 24–31 Hz | mortality, effects on | Crab catch rate, survival, haemolymph | |
| | | haemolymph or organs (even | chemistry, organ and tissue pathology | |
| | Multi-gun array (7 guns, 200 in ³ [0.33 l]): 197–237 dB re 1 | in animals exposed to seismic | (hepatopancreas and heart) | |
| | μPa, maximum energy density of 175 dB re 1 μPa ² /Hz, frequency range 17–19 Hz | source at very close range) | | |
| Snow crab | Operational seismic survey (132 hr survey time, 1,310 | Short term: gills, antennules | Morphology of gills and internal organs, | DFO 2004 ³ |
| (Chionoecetes | in ³ air-gun array) | and statocysts were "soiled" | mortality, feeding behaviour, embryo | |
| opilio) | | with sediment, but were | survival to hatch rate, larval swimming | |
| | No noise characteristic specifics given | completely clean when | behaviour | |
| | | sampled 5 months later | | |
| | | No significant effect on: | | |
| | | internal organs (changes seen | | |
| | | could not be attributed to | | |
| | | seismic surveys), immediate | | |
| | | or mid-term mortality, | | |

| | | feeding behaviours, embryo survival or post-hatching movement | | |
|---|---|---|--|--|
| | 2 years of seismic surveys (2015 and 2016) Both 2015 and 2016: airgun array 4,880 in ³ (80 l). "Airgun Array Sound Model" used to model the noise levels: zero-to-peak SPL = 251 dB re 1 μPa @ 1 m source sound exposure level = 229 dB re 1 μPa ² .s @ 1 m | No effect on short- or long- term catch rates (days or weeks), limited long-term effects on survival | Catch rate, survival rate over 18 months | Morris et al. 2018 ²⁷ |
| Caribbean hermit crab (<i>Coenobita clypeatus</i>) | Boat motor playback 98.1 ± 2.6 (SD) dB SPL (measured 1 m from speaker) | Reduced predator risk assessment | Time to predator avoidance behaviour: distance at which first response was seen, distance at which individuals began hiding behaviour | Chan et al. 2010 ²⁹ |
| | High noise levels mimicking working aquarium 30 dB in 25–400 Hz frequency range Peak sound pressure at between 25–30 dB//µbar/Hz | Reduction in growth and reproduction rates | Mean total length, weight, percentage of egg-carrying females over time (time to ovogenesis [development of eggs]), spawning (time to spawning, ability to spawn multiple times) | Lagardère 1982 ²³ (France) |
| Brown shrimp (<i>Crangon crangon</i>) | Animals were placed in tanks surrounded by the noise of a working aquarium vs. animals in soundproofed tanks In all frequency bands, sound pressure was as follows: Working aquarium: +25 dB μbar⁻¹ Soundproofing: -4 dB μbar⁻¹ In the specific frequency band of 0–1 kHz: Working aquarium: approximately + 5 μbar⁻¹ Hz⁻¹ Soundproofing: a little under approximately -20 dB μbar⁻¹ | Increased metabolic rate (oxygen consumption and ammonia excretion) | Ammonia excretion rate, oxygen consumption rate | Regnault & Lagardère 1983 ²⁴ |
| | Increase in sound pressure increment of 29 dB | | | |

| | Working research vessel noise compared an Autonomous | No avoidance behaviour | Density of krill along 7x transects (g m ⁻²) | Brierley et al. 2003 ³² |
|---------------------|--|-----------------------------|--|------------------------------------|
| | Underwater Vehicle (AUV) | | | |
| | | | | |
| | Maximum difference between AUV and vessel noise was | | | |
| Antarctic krill | 50 dB at 520 Hz | | | |
| (Euphasia superba) | | | | |
| | Maximum sound pressures were: | | | |
| | Research vessel: a little under 150 dB re 1 μ Pa @ 1 m | | | |
| | AUV: approximately 105 dB re 1 µPa @ 1 m | | | |
| | | | | |
| Southern brown | Seismic air-guns, 635 in ³ (10.4 l) array | No significant influence on | Bottom trawl yields (before and after | Andriguetto-Filho et al. |
| shrimp | | population levels | air-gun surveys) | 2005 ²⁶ |
| (Farfantepenaeus | Peak pressure of 196 dB re 1 μPa @ 1 m | | | |
| subtilis now | | | | |
| accepted as | | | | |
| Penaeus subtilis), | | | | |
| Southern white | | | | |
| shrimp | | | | |
| (Litopenaeus | | | | |
| <i>schmitti</i> now | | | | |
| accepted as | | | | |
| Penaeus schmitti), | | | | |
| Atlantic Seabob | | | | |
| (Xyphopenaeus | | | | |
| kroyeri) | | | | |

| | Seismic air guns: 10 in ³ sleeve gun in the laboratory, 40 in ³ | Effects observed: increased | Feeding rate, haemolymph | Payne et al. 2007 ¹⁷ |
|------------------------|---|--------------------------------|---|---------------------------------|
| | sleeve gun in the field | food consumption, changes in | biochemistry, study of hepatopancreatic | |
| | | haemolymph biochemistry; | cells | |
| American labetar | Low-level exposure (carried out in the laboratory) = | changes in hepatopancreas 4 | | |
| American lobster | approximately 202 dB re 1 µPa p-p, energy density 144- | months after exposure | Mortality (immediate and long-term), | |
| (Homarus | 169 dB re 1µPa²/Hz | | turnover rate | |
| americanus) | | No effect on: immediate or | | |
| | High-level exposure (carried out in the field) = | delayed mortality, posture in | | |
| | approximately 227 dB re 1 µPa p-p, average peak energy | the water (associated with | | |
| | density 187 dB re 1µPa²/Hz | mechanosensory systems) | | |
| | Seismic survey, three airgun setups: | No effect on fecundity, egg or | Mortality and egg bundle loss of female | Day et al. 2016 ² |
| | | larval development, or larval | berried lobsters, larval hatch counts | |
| | 45 in ³ : | health | | |
| | Maximum SPL = 209 dB re 1 μPa p-p | | Larval abnormalities (morphology), mass | |
| | Max. SEL = 186 dB re 1 μ Pa ² .s | | and energy content (caloric content), | |
| | Max. cumulative SEL = 192 dB re 1 μ Pa ² .s (median | | competency of hatched larvae (survival | |
| | cumulative SEL = 191) | | under stress conditions - elevated | |
| | | | temperature and reduced salinity) | |
| с | 150 in ³ low pressure: | | | |
| Spiny lobster or | Max. SPL = 210 dB re 1 μPa p-p | | | |
| Southern rock | Max. SEL = 189 dB re 1 μ Pa ² .s | | | |
| lobster (<i>Jasus</i> | Max. cumulative SEL = 193 dB re 1 μ Pa ² .s (median | | | |
| edwardsii) | cumulative SEL = 192) | | | |
| | 150 in ³ high pressure: | | | |
| | Max. SPL = 212 dB re 1 μ Pa p-p | | | |
| | Max. SEL = 190 dB re 1 μ Pa ² .s | | | |
| | Max. cumulative SEL = 199 dB re 1 μ Pa ² .s (median | | | |
| | cumulative SEL = 197) | | | |
| | Seismic survey, three airgun setups: | Damage to statocyst, in turn | Righting time, statocyst morphology | Day et al. 2019 ¹³ |
| | | impairing righting reflex | (observed using scanning electron | |

| 45 in ³ : | | microscopy) Doth chart tarre and large | |
|---|------------------------------|--|--------------------------------------|
| | | microscopy). Both short-term and long- | |
| Maximum SPL = 209 dB re 1 μ Pa p-p | | term effects monitored | |
| Source SEL = 200 dB re 1 μ Pa ² .s | | | |
| Max. cumulative SEL = 192 dB re 1 μ Pa ² .s (median | | | |
| cumulative SEL = 191) | | | |
| | | | |
| 150 in ³ low pressure (8.9 MPa) | | | |
| Max. SPL = 210 dB re 1 μPa p-p | | | |
| Source SEL = 203 dB re 1 μ Pa ² .s | | | |
| Max. cumulative SEL = 193 dB re 1 μ Pa ² .s (median | | | |
| cumulative SEL = 192) | | | |
| | | | |
| 150 in ³ high pressure (13.8 MPa) | | | |
| Max. SPL = 213 dB re 1 µPa p-p | | | |
| Source SEL = 205 dB re 1 μ Pa ² .s | | | |
| Max. cumulative SEL = 195 dB re 1 μ Pa ² .s (median | | | |
| cumulative SEL = 192) | | | |
| Seismic air gun exposures | Chronic influences the | Total Haemocyte Count (THC), | Fitzgibbon et al. 2017 ¹⁶ |
| | immune system (study found | haemolymph refractive index | |
| Experiment 1: egg-laden females, 0.74L air gun @ 13.8 | both suppression and | | |
| MPa (2000 psi) | elevation) | No influence on: other haemolymph | |
| Max. cumulative SEL 192 dB re 1 μ Pa ² .s (with median | | biochemistry, hepatopancreas index, | |
| cumulative SEL = 191) | No effect on other | survival | |
| Max. single shot peak exposure: 209 dB re 1 μPa p-p | haematological parameters or | | |
| Max. single shot SEL: 186 dB re 1 μPa ² .s | hepatopancreas weight | | |
| | | | |
| Experiment 2: egg-laden females, 2.46: air gun @ 8.96 | | | |
| MPa | | | |
| Max. cumulative SEL 193 dB re 1 μ Pa ² .s (with median | | | |
| cumulative SEL = 192) | | | |
| Max. single shot peak exposure: 210 dB re 1 μPa p-p | | | |
| U | | | |

| | Max. single shot SEL: 189 dB re 1 µPa ² .s | | | |
|---------------------|---|------------------------------|--|-------------------------------------|
| | Max. Single Shot SEL. 105 UD IC 1 μFa .S | | | |
| | Experiment 3: non egg-laden females, 2.46L air gun @ | | | |
| | 13.8 MPa | | | |
| | Max. cumulative SEL 195 dB re 1 μ Pa ² .s (with median | | | |
| | cumulative SEL = 192) | | | |
| | Max. single shot peak exposure: 213 dB re 1 µPa p-p | | | |
| | Max. single shot SEL: 191 dB re 1 μ Pa ² .s | | | |
| | Experiment 4: males and egg-laden females (at 2x | | | |
| | different points post-extrusion), 2.46 L air gun @ 13.8 | | | |
| | MPa | | | |
| | Max. cumulative SEL 197 dB re 1 $\mu Pa^2.s$ (with median | | | |
| | cumulative SEL = 195) | | | |
| | Max. single shot peak exposure: 209 dB re 1 μ Pa p-p | | | |
| | Max. single shot SEL: 188 dB re 1 μ Pa ² .s | | | |
| | Pile driving noise, simulated by "drubbing" with a bamboo | Significant increase in | Total movement trajectory and | Zhou et al. 2016 ¹⁹ |
| Pacific white | pole in a laboratory setting (this was deemed to have | movement (moving away | distances, movement speed | |
| shrimp | similar sound characteristics to pile driving with a 2 m | from noise source, gathering | | |
| (Litopenaeus | steel pile within 200 m) | together and swimming | | |
| <i>vannamei</i> now | | towards the water surface) | | |
| accepted as | Drubbing sound characteristics: | | | |
| Penaeus vannamei) | Peak sound: 178 dB _{peak} re 1 µPa | | | |
| | Average peak frequency: 680 Hz | | | |
| | Human lab-generated sweep tone intended to give | Increased movement, | Locomotion (distance moved and | Filiciotto et al. 2018 ⁹ |
| | bandwidth ranges comparable to most of the frequencies | alteration of acoustic | velocity), acoustic behaviours (number | |
| Neohelice | produced by human activities (continuous and impulsive) | behaviour, biochemical | of signals emitted), haemolymph | |
| granulata | | alterations | biochemistry | |
| | Ascending sweeps in a bandwidth range of 2.5–25 kHz | | | |
| | Maximum SPL of all the sweeps was 136 dB re 1 μPa | | | |

| | Broadband sound fields that resemble offshore shipping | Reduced burying and | Sediment profiling image camera and | Solan et al. 2016 ¹⁸ |
|-----------------|---|--------------------------------|--|-----------------------------------|
| | (Continuous Broadband Noise [CBN]) and construction | movement | fluorescent-dyed sediment particles, | |
| Norway lobster | activity (Impulsive Broadband Noise [IBN]) | | measured levels of an inert tracer | |
| (Nephrops | | Increased bioirrigation | (bromide) from the substrate in the | |
| norvegicus) | SPL for CBN generally in the region of 135-140 dB re 1 μPa | | water column movement | |
| | | No effect on tissue | | |
| | SEL for IBN approximately 150 dB re 1 µPa ² s | biochemistry | Tissue glucose and lactate concentration | |
| | Impulsive noise similar to a pile driving "strike" | Fewer crabs attracted to a | Number of crabs moving towards a | Roberts & Laidre |
| | | chemical cue after noise | highly attractive chemical cute (newly | 2019 ³³ |
| | Repetitive low-frequency pulses, peak energy in all 3 axes | exposure | available shell home) | |
| | at 60 Hz, in the vertical axis at 400 Hz, with the bulk of | | | |
| Acadian hermit | energy at 500–700 Hz | | | |
| crab (Pagurus | | | | |
| acadianus) | Average peak velocities: | | | |
| acadianasj | @ 1 m = 0.0005 m s ⁻¹ , 0.00001 m s ⁻¹ and 0.0001 m s ⁻¹ for | | | |
| | CH1, 2 and 3 (specifically in the order of vertical first: y, x, | | | |
| | z plane) | | | |
| | @ 5 m = 0.00009 m s ⁻¹ , 0.00002 m s ⁻¹ and 0.00002 m s ⁻¹ | | | |
| | Shipping and boat noise | Reduced predator awareness | Average time to first antipredator | Nousek-McGregor & |
| | | | response, predator response type | Mei 2016 ³⁰ |
| | Mean SPLs: | Not affected: predator | (freeze, flee, hide), time to emergence | |
| | Shipping noise: 58 dB re 1 µPa | response type, emergence | | |
| European common | Boat noise: 50 dB re 1 µPa | time | | |
| hermit crab | Sinusoidal vibrations of 8s duration were presented at 11 | Change in reception indicators | Indicator 1: Movement of 2 nd antenna | Roberts et al. 2016 ³⁴ |
| (Pagurus | amplitudes (in increments of 6 dB) and 7 frequencies (5– | with increasing vibration | Indicator 2: Onset/stopping of | |
| bernhardus) | 410 Hz) | levels | movement | |
| | Average sensitivities recorded between 0.11–0.29 m s ⁻² | | | |
| | for indicator 1, and 0.09–0.44 m s ^{-2} for indicator 2 (see | | | |
| | "Parameter(s) measured" column) | | | |

| Simulated substrate-borne vibration due to pile driving, | Triggered antipredator | Retreat into shell (full or partial), | Roberts & Breithaupt |
|---|---|---|----------------------------------|
| using a "staircase method" with increasing amplitudes and | behaviour, change in | antenna "sweep" | 2016 ³¹ |
| a range of frequencies. In total 11 amplitudes and 7 | reception indicator | | |
| frequencies (5–400 Hz) were investigated | | | |
| Overall sensitivities recorded between 0.1–0.5 m/s ² , | | | |
| highest sensitivity reported at 0.1 m/s ² at 10 Hz | | | |
| Ship noise | Studied a 3-way interaction to find, assess, and accept or | Shell assessment behaviour, time to decision | Tidau & Briffa 2019 ⁶ |
| Average maximum SPL: 143.6 dB rms re 1 μPa | reject an optimal shell (when in a shell 50 or 80% of optimal) with ship noise, and with or without a predator | | |
| | Ship noise alone removed the different behaviours seen by 50% and 80% individuals in response to optimal shell | | |
| | Ship noise plus predator reversed the decisions made by 50% and 80% individuals in response to optimal shell | | |
| Shipping noise | Study design: crabs in optimal or suboptimal shells, given | Grouping preference (being with other crabs or alone) | Tidau & Briffa 2019 ⁷ |
| Average maximum SPL: 119.4 dB rms re 1 μPa | the choice to remain alone in a neutral zone, or enter another 2 zones to group with 1 or 5 other crabs | | |
| | 1 or 5 other crabs | | |

| | | Shipping noise reversed | | |
|---------------------|---|----------------------------------|---|--------------------------------------|
| | | grouping behaviour in crabs in | | |
| | | optimal vs. suboptimal shells | | |
| | General lab-generated "Anthropogenic noise", | Individuals in suboptimal | Shell selection behaviour (time to | Walsh et al. 2017 ⁸ |
| | | shells offered optimal shells | contact shell, shell investigation, time to | |
| | Sound filtered above 2 kHz, played at approximately 165 | approached the shell faster, | enter shell, final decision [whether or | |
| | dB re 1 v/µPa | spent less time investigating | not to move into the optimal shell], time | |
| | | it, entered it faster and took | to final decision) | |
| | | less time to make a final | | |
| | | decision, but fewer crabs | | |
| | | chose to take the optimal | | |
| | | shell | | |
| | Shipping/boat noise | Increased time resting, | Movement patterns (walking and resting | Filiciotto et al. 2016 ¹⁵ |
| Common prawn | | increased time outside of | state), time inside vs. outside a shelter, | |
| | Maximum SPL for shipping noise between approximately | shelter, biochemical changes | biochemical parameters in haemolymph, | |
| (Palaemon | 135–140 dB re 1 μPa, frequency band 0.1–3 kHz | in haemolymph, increased | expression of four genes for Heat Shock | |
| serratus) | (maximum background SPL for same band = 86 dB re 1 | gene expression in 2 of 4 | Proteins (HSPs) the brain | |
| | μPa) | measured genes in the brain | | |
| | Shipping/boat noise | Alteration to a range of | Various haemolymph parameters, HSP | Celi et al. 2015 ¹¹ |
| | | biochemical parameters and | gene expression | |
| | Maximum mean SPL between approximately 100–125 dB | increased gene expression | | |
| European/ | re 1 µPa | potentially indicative of stress | | |
| Mediterranean | | | | |
| spiny lobster | Boat noise | Increased movement, | Movement (velocity, distance moved, | Filiciotto et al. 2014 ¹⁴ |
| (Palinurus elephas) | | alterations to haemolymph | mobility, moving values), haemolymph | |
| | Maximum mean SPL between approximately 100–125 dB | parameters and increased | chemistry, HSP gene expression | |
| | re 1 µPa | gene expression potentially | | |
| | | indicative of stress | | |
| Rock lobster | Seismic discharges. Study looked at catch rates | No evidence of effect of | Historic catch rates (catch per unit | Parry & Gason 2006 ²⁸ |
| (scientific name | surrounding historic assays | seismic discharges on catch | effort) before, during, and after historic | |

| not provided) | | rates | seismic surveys were performed | |
|-----------------------------------|---|------------------------------|--------------------------------|--------------------------------|
| | No specific sound values were available, but differences in | | | |
| | sound intensity between airgun arrays were estimated | | | |
| | Sounds mimicking offshore anthropogenic activities | Highest noise group: | Movement (average speed, total | Zhou et al. 2018 ²⁰ |
| Mud crab (Sculla | | Increased movement and | movement distance), HSP gene | |
| Mud crab (Scylla paramamosain) | 3x linear sweep levels: 163.8 dB re 1 μ Pa, 181.6 dB re 1 | expression of a gene which | expression | |
| | $\mu\text{Pa}\text{,}$ 197.4 dB re 1 $\mu\text{Pa}\text{.}$ Main energy was concentrated in | potentially indicates stress | | |
| | the 600–800 Hz range | | | |

Appendix 4 – EMF & crustacean research

A summary of the existing papers on the influence of EMF on crustacean species is provided in the following table. UK commercially important species are highlighted in dark grey and species within the same family (i.e. Cancridea, Crangonidae, Nephropidea, or Palinuridae) as UK commercially important species are highlighted in light grey.

| | | AC | DC | | Effec | cts | | | |
|--|------------------------|---|-------------------------|-------------------|---------------|--------------------------------------|-----------|---------------|--|
| Species | Geographic location | Frequency (Hz), maximum flux density (mT) | flux density (mT) | ity Behavioural P | Physiological | Development/ Early life stages | Fisheries | Study type | Reference |
| Brine shrimp (Artemia sp.) | Europe | 1 mHz and 36.64 GHz | 25 mT | - | Yes | Yes | | Lab | Shckorbatov et al. 2010 ⁴⁷ |
| Danube crayfish (Astacus leptodactylus, now accepted as Pontastacus leptodactylus) | Europe | 0.001–100 Hz, 1–400 μT | - | - | Yes | - | - | Lab | Uzdensky & Kuyko 1997 ⁴⁸ |
| Freshwater crab (Barytelphusa cunicularis) | Asia | 50 Hz strength NA | - | Yes | Yes | - | Yes | Lab | Rosaria & Martin 2010 ³⁷ |
| Edible crab (Cancer pagurus) | Europe | - | 2.8 & 40 mT | Yes | Yes | - | Yes | Lab | Scott et al. 2018 ³⁸ |
| Common shore crab (Carcinus maenas) | Europe | type and stre | ength NA | - | - | - | No | Field | Langhamer et al. 2016 ¹⁴⁷ |
| Brown shrimp/North Sea prawn (<i>Crangon crangon</i>), round crab (<i>Rhithropanopeus</i> <i>harrisii</i>), glacial relict isopod (<i>Saduria entomon</i>) | Europe | - | 3.7 mT | - | No | - | - | Lab | Bochert & Zettler 2004 ¹⁰⁹ |
| American lobster (Homarus americanus) | North America | 0.05–0.3 μT | 0.0513– 0.0653 mT | No | - | - | - | Field | Hutchison et al. 2018 ¹⁰⁸ |
| European lobster (<i>Homarus</i> gammarus) ¹⁰⁵ | Europe | 0.230 mT | 0.230 mT | No | - | No | - | Lab | Taormina et al. 2020 ¹⁰⁵ |
| | Europe | 500–1200 | - | - | No | - | - | Lab | Ueno et al. 1986 ¹⁰⁷ |

| | | mT | | | | | | | |
|---|------------------|--------------------|-------------------|-----|-----|---|-----|-------|---|
| ldotea baltica basteri | Europe | - | Earth zeroed | Yes | - | - | - | Lab | Ugolini & Pezzani 1995 ⁴² |
| Rock crabs (<i>Metacarcinus</i> anthonyi), red rock crab (<i>Cancer productus</i>) | North America | 0.05–0.0 type I | | No | - | - | No | Field | Love et al. 2015 ¹⁰⁴ |
| Dungeness crab (Metacarcinus magister) | North America | - | 0.33–3.2 mT | Yes | - | - | - | Lab | Woodruff et al. 2012 ⁴³ |
| Dungeness crab (<i>Metacarcinus magister</i>), red rock crab (<i>Cancer productus</i>) | North America | NA | - | No | - | - | No | Field | Love et al. 2017 ¹⁰³ |
| Spinycheek crayfish (Orconectes limosus now accepted as Faxonius limosus) | Europe | - | 0.19–0.8 mT | Yes | - | - | Yes | Field | Tański et al. 2005 ³⁹ |
| Caribbean spiny lobster (<i>Palinurus argus</i> now | North America | - | 85 mT | Yes | - | - | - | Lab | Ernst & Lohmann 2016 ³⁵ |
| accepted as Panulirus argus) | North America | - | Earth | Yes | - | - | - | Field | Lohmann et al. 1995 ³⁶ |
| Red swamp cray fish | Asia | - | 35 mT | Yes | Yes | - | - | Lab | Yeh et al. 200845 |
| (Procambarus clarkii) | Asia | - | 4.74– 43.45 mT | Yes | Yes | - | - | Lab | Ye et al. 2004 ⁴⁴ |
| Equatorial sandhopper | Africa | - | Earth zeroed | Yes | - | - | - | Lab | Ugolini 2006 ⁴¹ |
| (Talorchestia martensii) | Africa | - | Earth zeroed | Yes | - | - | - | Lab | Ugolini 2001 ⁴⁰ |
| Fidler crabs (Uca pugilator, Uca pugnax now accepted as Leptuca pugilator and Minuca pugnax) | North America | - | 10 mT | - | Yes | - | - | Lab | Lee & Weis 1980 ⁴⁶ |



For further information contact: Dr Annika Clements Seafish, 18 Logie Mill, Logie Green Road, Edinburgh, EH7 4HS

About Us: Seafish is a non-departmental public body (NDPB), supporting the £10bn UK seafood industry from catch to plate. Our vision is for a seafood industry that is truly thriving and we use our unique position, right at the heart of industry, to work in partnership with businesses, Government and other stakeholders to make progress together.

We are funded by a levy on the first sale of seafood in the UK which we use to deliver research, campaigns and events, business and industry support tools, information networks and training for the seafood industry.

www.seafish.org @seafishUK